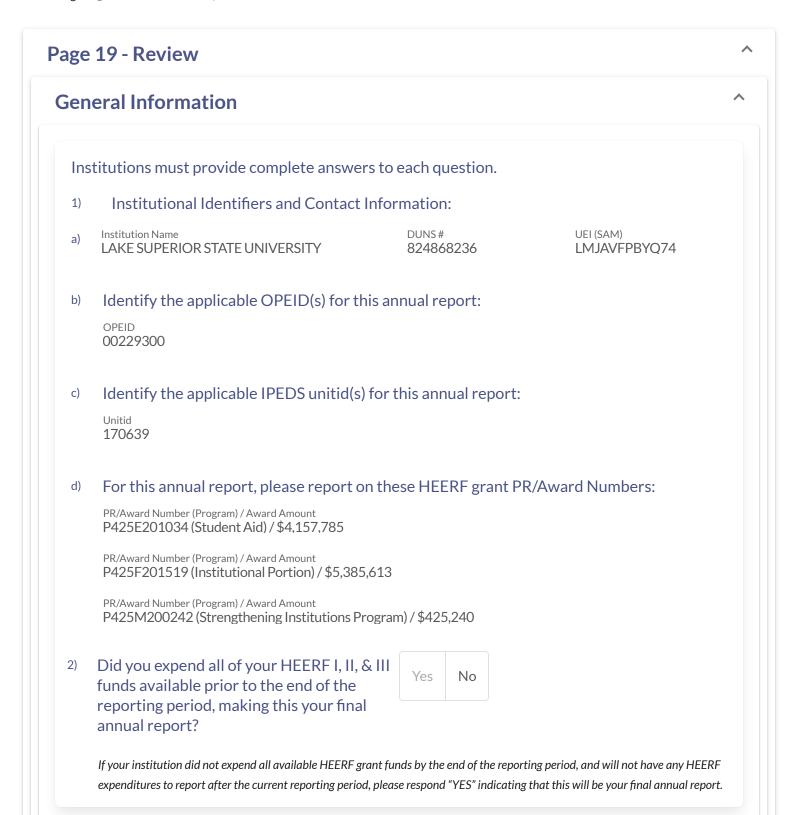
ESF / ESF Reporting / HEER - 824868236 - Year Three - Page 19 - Review

# HEER

# Recipient Reporting Data Collection - Year Three

Submitted: gcox@lssu.edu - 3/28/2023, 2:51:08 PM



#### **Websites**

- 3) Reporting on institution websites:
  - a) HEERF quarterly reporting webpage URL:

Quarterly Reporting URL https://www.lssu.edu/institutional-research/heerf-fund-reports/

b) Student and Institutional Portion Reporting: Provide all active website URLs posted by your campus, or by the institution on behalf of your campus(es), as required by the public posting requirement from the May 13, 2021 notice in the Federal Register<sup>2</sup> for the student and institutional portion including any active URLs that provide archived information.<sup>3</sup>

Student and Institutional Portion URL https://www.lssu.edu/institutional-research/heerf-fund-reports/

# **How Aid Helped**

- 4) How has HEERF helped your institution and your students?
  - a) HEERF enabled my institution to continue offering planned programs (i.e., programs of study listed in our course catalog) that were at risk of discontinuation due to pandemic-related factors

Strongly disagree Disagree Neutral Agree Strongly agree N/A Unable to Determin
--

b) HEERF enabled my institution to keep student net prices similar to pre-pandemic levels

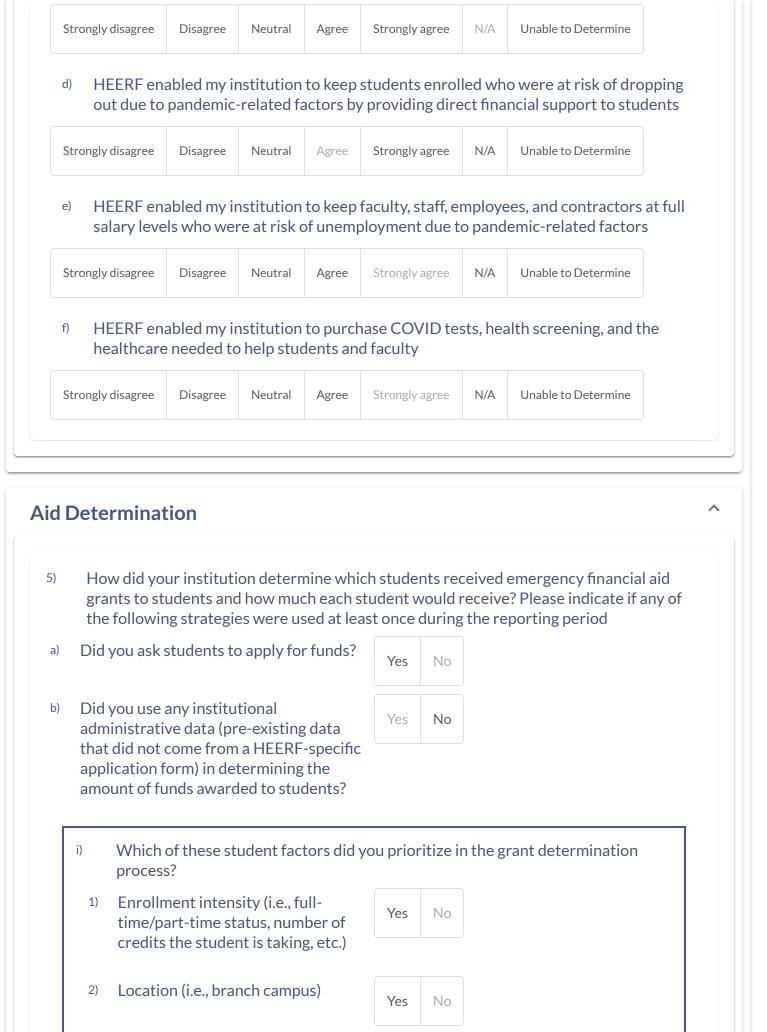
Strongly disagree Disagree Neutral Agree Strongly agree N/A Unable to Determine
---

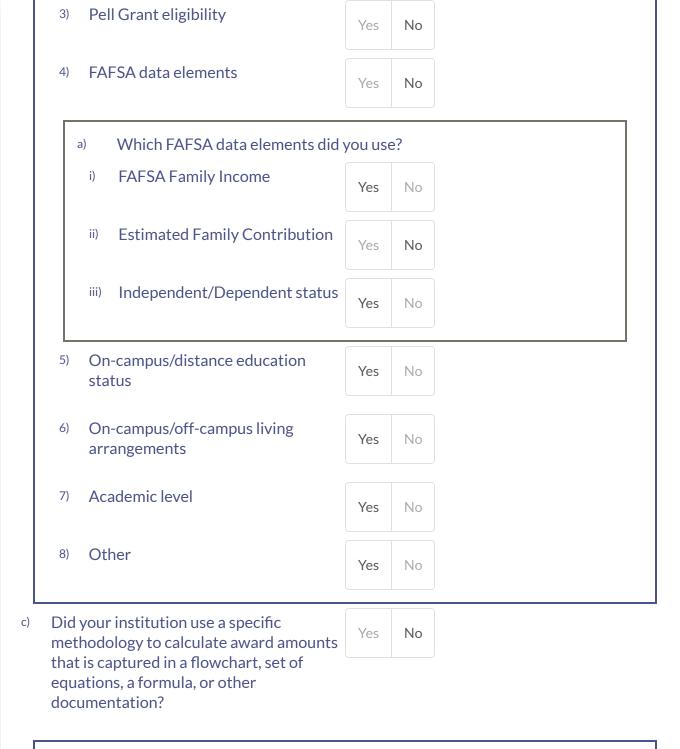
Net price refers to costs covered by students and their families and is calculated by adding tuition, fees, books, supplies, and living costs and subtracting grant and/or scholarship aid (e.g., Pell grants, school-based grants, merit scholarships)

c) HEERF enabled my institution to keep students enrolled by providing them with electronic devices and Internet access

<sup>&</sup>lt;sup>2</sup>See https://www.federalregister.gov/d/2021-10196

<sup>&</sup>lt;sup>3</sup>Include active landing/portal page(s) for quarterly reporting webpage(s). In addition, report any active quarterly reporting webpage(s) not referenced or linked from landing or portal pages including those that were published prior to quarterly reporting guidance (https://www2.ed.gov/about/offices/list/ope/heerfquarterlyreport2022.pdf)



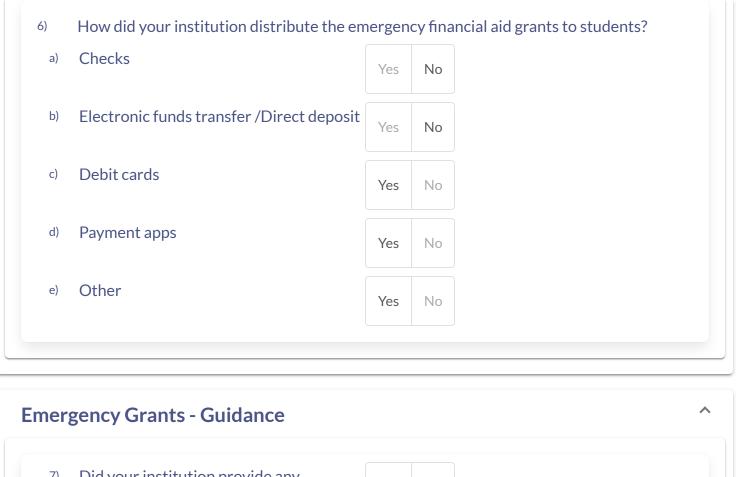


Upload PDF/MS Word document instructions, directions, or guidance. Include screenshots of relevant websites

The grantee has uploaded 1 file(s) in response to this question.

File Name	Size	Last Modified
2022 heerf efc table.pdf	401.9 KB	3/22/2023, 9:26:53 AM

Aid Distribution ^



7) Did your institution provide any instructions, directions, or guidance to students (e.g., FAQs) about the emergency financial aid grants upon disbursement?

Yes No

Upload PDF/MS Word document instructions, directions, or guidance. Include screenshots of relevant websites

The grantee has uploaded 1 file(s) in response to this question.

File Name	Size	Last Modified
2022 communication from fa.pdf	53.6 KB	3/20/2023, 4:17:27 PM

# **Emergency Grants - Counts, Student, and Institution Funds**

- What percentage of students received emergency grants and how much did students receive in emergency grants by fund type and student type?

  Note: Institutions must provide complete answers to each question.
- a) Complete the following table:
  When IPEDS definitions apply (categories labeled with "(IPEDS categories)" in the form), use the same category for each student that is used to report to IPEDS. For the second and third annual HEERF reports (reporting on calendar years 2021 and 2022 in early 2022 and early 2023 respectively), if a student is not reported to IPEDS, for example because they are

not enrolled for credit in courses that could lead to an award, then report that student under "Students not categorized in IPEDS." In the fourth, and fifth annual HEERF reports "Students not categorized in IPEDS" will no longer be an option in the form and institutions will need to track all of their students (regardless of if they would be included in IPEDS enrollment counts) and categorize them using the IPEDS classification methodology

**Emergency Financial Aid Grants Awarded to Students**: Report only disbursements related to Emergency Financial Aid Grants including using those grants to satisfy outstanding accounts. Any disbursements unrelated to Emergency Financial Aid Grants should not be included in the reported expenditures

	Undergraduate <sub>6</sub> full-time <sub>8</sub> Pell grant recipients <sub>9</sub>	Undergraduate <sub>6</sub> full-time <sub>8</sub> Non- Pell grant recipients <sub>10</sub>	Undergraduate <sub>6</sub> part-time Pell  grant recipients	Undergraduate <sub>6</sub> part-time Non- Pell grant recipients	Graduate full-time recipients	ı
Number of Students How many students were enrolled? (unduplicated count for the reporting period)	Number 583	Number 1,030	Number 96	Number 184	Number O	N C
Number of HEERF Student Recipients - Emergency Grants to Students (unduplicated) How many students received HEERF emergency financial aid grants? (unduplicated across all HEERF sections)	Number 462	Number 784	Number 75	Number 142	Number O	, (
HEERF (a)(1) Student Aid Portion Amount Disbursed What was the amount disbursed	Amount \$348,335.00	Amount \$ 327,463.00	Amount \$ 57,530.00	Amount \$ 64,865.00	Amount \$0.00	4

	Undergraduate <sub>6</sub> full-time <sub>8</sub> Pell grant recipients <sub>9</sub>	Undergraduate <sub>6</sub> full-time <sub>8</sub> Non- Pell grant recipients <sub>10</sub>	Undergraduate <sub>6</sub> part-time Pell  grant recipients	Undergraduate <sub>6</sub> part-time Non- Pell grant recipients	Graduate full-time recipients	I
directly to students as Emergency Financial Aid Grants?						
HEERF (a)(1) Student Aid Portion Amount Disbursed What was the amount of Emergency Financial Aid Grants applied to satisfy student's outstanding account balance upon receiving affirmative written consent from students to do so? If funds were not used for this purpose, report \$0. Include only amounts that benefited students who directly received Emergency Financial Aid Grants.	Amount \$ 11,400.00	Amount \$7,060.00	Amount \$ 1,600.00	Amount \$ 1,100.00	Amount \$ 0.00	4 4
HEERF (a)(1) Institutional Portion Amount	Amount \$ 0.00	Amount \$ 0.00	Amount \$ 0.00	Amount \$ 0.00	Amount \$ 0.00	4

	Undergraduate <sub>6</sub> full-time <sub>8</sub> Pell grant recipients <sub>9</sub>	Undergraduate <sub>6</sub> full-time <sub>8</sub> Non- Pell grant recipients <sub>10</sub>	Undergraduate <sub>6</sub> part-time Pell  grant recipients	Undergraduate <sub>6</sub> part-time Non- Pell grant recipients	Graduate full-time recipients	-
Disbursed What was the amount disbursed directly to students as Emergency Financial Aid Grants?						
HEERF (a)(1) Institutional Portion Amount Disbursed What was the amount of Emergency Financial Aid Grants applied to satisfy student's outstanding account balances upon receiving affirmative written consent from students to do so? If funds were not used for this purpose, report \$0. Include only amounts that benefited students who directly received Emergency Financial Aid		Amount \$ 0.00	Amount \$0.00	Amount \$0.00	Amount \$ 0.00	4

	Undergraduate <sub>6</sub> full-time <sub>8</sub> Pell grant recipients <sub>9</sub>	Undergraduate <sub>6</sub> full-time <sub>8</sub> Non- Pell grant recipients <sub>10</sub>	Undergraduate <sub>6</sub> part-time Pell  grant recipients	Undergraduate <sub>6</sub> part-time Non- Pell grant recipients	Graduate full-time recipients
Grants.					
If funds were used					
to discharge					
account balances					
as lost revenue					
using institutional					
funds without					
affirmative written					
consent, do not					
report here, report					
in 9b as unpaid					
student accounts					
receivable or other					
student account					
debts.					

 $<sup>^6</sup>$ For students in both undergraduate and graduate categories, classify as a graduate student.

# **Emergency Grants - (a)(2), (a)(3), and (a)(4) Funds**

What percentage of students received emergency grants and how much did students receive in emergency grants by fund type and student type?

**Note:** Institutions must provide complete answers to each question.

#### a) Complete the following table:

When IPEDS definitions apply (categories labeled with "(IPEDS categories)" in the form), use the same category for each student that is used to report to IPEDS. For the second and third annual HEERF reports (reporting on calendar years 2021 and 2022 in early 2022 and early 2023 respectively), if a student is not reported to IPEDS, for example because they are not enrolled for credit in courses that could lead to an award, then report that student under "Students not categorized in IPEDS." In the fourth, and fifth annual HEERF reports "Students not categorized in IPEDS" will no longer be an option in the form and institutions will need to track all of their students (regardless of if they would be included in IPEDS enrollment counts) and categorize them using the IPEDS classification methodology

**Emergency Financial Aid Grants Awarded to Students**: Report only disbursements related to Emergency Financial Aid Grants including using those grants to satisfy outstanding accounts. Any disbursements unrelated to Emergency Financial Aid Grants should not be included in the reported expenditures

<sup>&</sup>lt;sup>7</sup>Students that are not considered undergraduate or graduate students, for example, non-credit students.

<sup>&</sup>lt;sup>8</sup>For students who had multiple enrollment intensities, classify as full-time.

<sup>&</sup>lt;sup>9</sup>Designate the student as a Pell grant recipient if the student was a Pell grant recipient at any time within the applicable reporting period.

<sup>&</sup>lt;sup>10</sup>Includes non-FAFSA filers.

	Undergraduate <sub>6</sub> full-time <sub>8</sub> Pell grant recipients <sub>9</sub>	Undergraduate <sub>6</sub> full-time <sub>8</sub> Non- Pell grant recipients <sub>10</sub>	Undergraduate <sub>6</sub> part-time Pell  grant recipients	Undergraduate <sub>6</sub> part-time Non- Pell grant recipients	Graduate full-time recipients	Gra part reci <sub>l</sub>
HEERF (a)(2) Amount Disbursed (HBCUs, TCCUs, MSIs, and SIP) What was the amount disbursed directly to students as Emergency Financial Aid Grants? If funds were not used for this purpose, report \$0.	Amount \$ 0.00	Amount \$ 0.00	Amount \$ 0.00	Amount \$ 0.00	Amount \$ 0.00	Amoun \$ 0.00
HEERF (a)(2) Amount Disbursed (HBCUs, TCCUs, MSIs, and SIP) What was the amount of Emergency Financial Aid Grants applied to satisfy student's outstanding account balances upon receiving affirmative written consent		Amount \$ 0.00	Amount \$ 0.00	Amount \$ 0.00	Amount \$ 0.00	Amoun \$ 0.00

	Undergraduate <sub>6</sub> full-time <sub>8</sub> Pell grant recipients <sub>9</sub>	Undergraduate <sub>6</sub> full-time <sub>8</sub> Non- Pell grant recipients <sub>10</sub>	Undergraduate <sub>6</sub> part-time Pell  grant recipients	Undergraduate <sub>6</sub> part-time Non- Pell grant recipients	Graduate full-time recipients	Gra part reci <sub>l</sub>
from						
students to						
do so? If						
funds were						
not used						
for this						
purpose,						
report \$0.						
Include						
only						
amounts						
that						
benefited						
students						
who						
directly						
received						
Emergency						
Financial						
Aid Grants.						
If funds were						
used to						
discharge						
account						
balances as lost						
revenue using						
institutional						
funds without						
affirmative						
written consent, do not report						
here, report in 9b						
as unpaid						
student accounts						
receivable or						
other student						
account debts.						

<sup>&</sup>lt;sup>6</sup>For students in both undergraduate and graduate categories, classify as a graduate student.

 $<sup>^{7}</sup> Students\ that\ are\ not\ considered\ undergraduate\ or\ graduate\ students, for\ example, non-credit\ students.$ 

 $<sup>^8\</sup>mbox{For students}$  who had multiple enrollment intensities, classify as full-time.

<sup>&</sup>lt;sup>9</sup>Designate the student as a Pell grant recipient if the student was a Pell grant recipient at any time within the applicable reporting period.

<sup>10</sup>Includes non-FAFSA filers.

 $^{13}$ Do NOT include funds from the Institutional Resilience and Expanded Postsecondary Opportunity (IREPO) funds as part of this annual performance report.

# **Emergency Grants - Min/Max, Calculated Totals, and Averages**

^

What percentage of students received emergency grants and how much did students receive in emergency grants by fund type and student type?

**Note:** Institutions must provide complete answers to each question.

a) Complete the following table:

When IPEDS definitions apply (categories labeled with "(IPEDS categories)" in the form), use the same category for each student that is used to report to IPEDS. For the second and third annual HEERF reports (reporting on calendar years 2021 and 2022 in early 2022 and early 2023 respectively), if a student is not reported to IPEDS, for example because they are not enrolled for credit in courses that could lead to an award, then report that student under "Students not categorized in IPEDS." In the third, fourth, and fifth annual HEERF reports "Students not categorized in IPEDS" will no longer be an option in the form and institutions will need to track all of their students (regardless of if they would be included in IPEDS enrollment counts) and categorize them using the IPEDS classification methodology

**Emergency Financial Aid Grants Awarded to Students**: Report only disbursements related to Emergency Financial Aid Grants including using those grants to satisfy outstanding accounts. Any disbursements unrelated to Emergency Financial Aid Grants should not be included in the reported expenditures

	Undergraduate <sub>6</sub> full-time <sub>8</sub> Pell grant recipients <sub>9</sub>	Undergraduate <sub>6</sub> full-time <sub>8</sub> Non- Pell grant recipients <sub>10</sub>	Undergraduate <sub>6</sub> part-time Pell  grant recipients	Undergraduate <sub>6</sub> part-time Non- Pell grant recipients	Graduate full-time recipients	Grad part- recip
Minimum and maximum award Minimum (non-zero amount) combined (combined across HEERF funds) amount awarded to any one student who received any HEERF funds.		Amount \$ 300.00	Amount \$ 300.00	Amount \$ 300.00	Amount \$ 0.00	Amount \$ 0.00

	Undergraduate <sub>6</sub> full-time <sub>8</sub> Pell grant recipients <sub>9</sub>	Undergraduate <sub>6</sub> full-time <sub>8</sub> Non- Pell grant recipients <sub>10</sub>	Undergraduate <sub>6</sub> part-time Pell  grant recipients	Undergraduate <sub>6</sub> part-time Non- Pell grant recipients	Graduate full-time recipients	Grad part- recip
Minimum and maximum award Maximum combined (combined across HEERF funds) amount awarded to any one student who received any HEERF funds.		Amount \$ 815.00	Amount \$ 800.00	Amount \$ 800.00	Amount \$ 0.00	Amount \$ 0.00
HEERF Amount of Grants Disbursed What was the amount of grants disbursed to students through all HEERF funds?	Amount \$359,735.00	Amount \$334,523.00	Amount \$59,130.00	Amount \$65,965.00	Amount \$0.00	Amount \$0.00
Average HEERF Amount Awarded Among students who received HEERF emergency financial aid grants,	Amount \$778.65	Amount \$426.69	Amount \$788.40	Amount \$464.54	Amount	٨٠٠٠١

	Undergraduate <sub>6</sub> full-time <sub>8</sub> Pell grant recipients <sub>9</sub>	Undergraduate <sub>6</sub> full-time <sub>8</sub> Non- Pell grant recipients <sub>10</sub>	Undergraduate <sub>6</sub> part-time Pell  grant recipients	Undergraduate <sub>6</sub> part-time Non- Pell grant recipients	Graduate full-time recipients	Grad part- recip
what was						
the						
average						
award						
amount						
per						
student?						

<sup>&</sup>lt;sup>6</sup>For students in both undergraduate and graduate categories, classify as a graduate student.

## **Emergency Grants - Title IV**

- ^
- What percentage of students received emergency grants and how much did students receive in emergency grants by fund type and student type?

  Note: Institutions must provide complete answers to each question.
- b) Among the students enrolled in your institution, how many were NOT Title IV eligible throughout their enrollment during the reporting period?

  Enrolled Students Not Eligible 664

Based on the Department's Final Regulations issued on May 14, 2021 (86 FR 26608, available at https://www.federalregister.gov/d/2021-10190), students are not required to be eligible for Title IV student financial aid in order to receive HEERF emergency financial aid grants. Title IV eligibility for this question is based on the number of students for whom the institution has received an Institutional Student Information Record (ISIR) plus the number of students who completed any alternative form developed by the institution. In reporting these data, students should be classified as Title IV eligible if they were determined to be Title IV eligible at any point during the reporting period.

- The percentage of students enrolled in your institution who were NOT Title IV eligible throughout their enrollment during the reporting period is Percentage of Enrolled Students Not Eligible 35.08%
- Among students who received emergency financial aid grants, how many were NOT Title IV eligible throughout their enrollment during the reporting period?

<sup>&</sup>lt;sup>7</sup>Students that are not considered undergraduate or graduate students, for example, non-credit students.

<sup>&</sup>lt;sup>8</sup>For students who had multiple enrollment intensities, classify as full-time.

<sup>&</sup>lt;sup>9</sup>Designate the student as a Pell grant recipient if the student was a Pell grant recipient at any time within the applicable reporting period.

<sup>&</sup>lt;sup>10</sup>Includes non-FAFSA filers.

Students Not Eligible Who Received Grants

i) The percentage of students who received emergency financial aid grants who were not Title IV eligible throughout their enrollment during the reporting period is Percentage of Students Not Eligible Who Received Grants 40.33%

# **Emergency Grants - Race/Ethnicity**

- ^
- What percentage of students received emergency grants and how much did students receive in emergency grants by fund type and student type?

**Note:** Institutions must provide complete answers to each question.

d) What number of students were enrolled, what number received emergency grants, and how much grant aid did the students receive by IPEDS race/ethnicity categories?

Race/Ethnicity (IPEDS categories)	Enrolled student count (unduplicated)	Number of students who received at least one Emergency Financial Aid Grant (unduplicated)	What was the total amount of Emergency Financial Aid Grants disbursed to students through all HEERF funds?	Average HEERF Amount Awarded
American Indian or	Count	Number	Amount	Amount
Alaska Native	105	83	\$ 50,420.00	\$607.47
Asian	Count	Number	Amount	Amount
	12	11	\$ 5,615.00	\$510.45
Black or African	Count	Number	Amount	Amount
American	13	12	\$ 6,915.00	\$576.25
Hispanic/Latino	Count	Number	Amount	Amount
	19	19	\$ 12,715.00	\$669.21
Native Hawaiian or	Count	Number	Amount	Amount
Other Pacific Islander	O	O	\$0.00	
White	Count	Number	Amount	Amount
	740	676	\$ 375,472.0C	\$555.43

Two or more races	Count O	Number O	Amount \$ 0.00	Amount
Race/ethnicity unknown	Count	Number	Amount	Amount
	984	642	\$ 362,216.00	\$564.20
Nonresident alien	Count	Number	Amount	Amount
	20	20	\$ 6,000.00	\$300.00
Students not categorized in IPEDS	Count O	Number O	Amount \$0.00	Amount

# **Emergency Grants - Gender and Age**

What percentage of students received emergency grants and how much did students receive in emergency grants by fund type and student type?

**Note:** Institutions must provide complete answers to each question.

e) What number of students were enrolled, what number received emergency grants, and how much grant aid did the students receive by IPEDS gender categories?

Gender/Age (IPEDS categories)	Enrolled student count (unduplicated)	Number of students who received at least one Emergency Financial Aid Grant (unduplicated)	What was the total amount of grants disbursed to students through all HEERF funds?	Average HEERF Amount Awarded
Men	Count	Number	Amount	Amount
	877	667	\$ 360,320.00	\$540.21
Women	Count	Number	Amount	Amount
	1,016	796	\$459,033.00	\$576.67
Students not categorized in IPEDS	Count O	Number O	Amount \$ 0.00	Amount

What number of students were enrolled, what number received emergency grants and how much grant aid did the students receive by IPEDS age categories?

e) What number of students were enrolled, what number received emergency grants, and how much grant aid did the students receive by IPEDS gender categories?

Number of What was the students who total amount received at **Average Enrolled** of grants Gender/Age (IPEDS least one **HEERF** student count disbursed to categories) Emergency Amount (unduplicated) students Financial Aid **Awarded** through all Grant **HEERF funds?** (unduplicated)

Institutions should follow IPEDS Fall enrollment guidelines (https://nces.ed.gov/ipeds/use-the-data/survey-components/8/fall-enrollment) for when to capture a student's age. For example, institutions operating on a traditional academic year calendar (semester, trimester, quarter, or 4-1-4) report Fall enrollment as of the institution's official fall reporting date or October 15. Institutions operating on a calendar that differs by program or that enrolls students on a continuous basis (referred to as program reporters) report Fall enrollment as students enrolled any time during the period August 1 and October 31.

Ages 25 and older	Count	Number	Amount	Amount
	296	243	\$ 155,460.0C	\$639.75
Ages 24 and younger	Count	Number	Amount	Amount
	1,597	1,220	\$ 663,893.00	\$544.17
Age not available in administrative records (e.g., IPEDS, FAFSA, etc.)	Count O	Number O	Amount \$0.00	A t

# **Institutional Expenditures**

- 9) Institutional expenditures
- a) Provide the total amount of HEERF funds expended during the reporting period on each of the following categories:

Providing additional Emergency Financial Aid Grants to students.

Amount in (a)(1) institutional dollars \$0.00 \$0.00

Amount in (a)(2) dollars, if applicable \$0.00

Amount in (a)(3) dollars, if applicable \$0.00

Explanatory Notes

n/a

balances for costs such as	debt for giveriess, room, bot	•
Amount in (a)(1) institutional dollars \$0.00	Amount in (a)(2) dollars, if applicable \$0.00	Amount in (a)(3) dollars, if applicable \$0.00
Explanatory Notes n/a		
		//
Indirect cost recovery/fac	ilities and administrative co	sts charged on the grants.
Amount in (a)(1) institutional dollars	Amount in (a)(2) dollars, if applicable \$0.00	Amount in (a)(3) dollars, if applicable \$0.00
Explanatory Notes		
11/ 0		,
Tiy d		
Covering the cost of provi	iding additional technology l overing the added cost of tec	nardware to students, such
Covering the cost of provi as laptops or tablets, or co		nardware to students, such chnology fees.
Covering the cost of provi as laptops or tablets, or co Amount in (a)(1) institutional dollars \$ 0.00 Explanatory Notes	overing the added cost of tec Amount in (a)(2) dollars, if applicable	nardware to students, such chnology fees.  Amount in (a)(3) dollars, if applicable
Covering the cost of provious laptops or tablets, or continuous in (a)(1) institutional dollars	overing the added cost of tec Amount in (a)(2) dollars, if applicable	nardware to students, such chnology fees. Amount in (a)(3) dollars, if applicable \$ 0.00
Covering the cost of provi as laptops or tablets, or co Amount in (a)(1) institutional dollars 0.00 Explanatory Notes n/a	Amount in (a)(2) dollars, if applicable \$0.00	nardware to students, such chnology fees.  Amount in (a)(3) dollars, if applicable \$ 0.00
Covering the cost of provi as laptops or tablets, or co Amount in (a)(1) institutional dollars \$ 0.00 Explanatory Notes n/a	Amount in (a)(2) dollars, if applicable \$0.00	nardware to students, such chnology fees.  Amount in (a)(3) dollars, if applicable \$ 0.00
Covering the cost of provides laptops or tablets, or commount in (a)(1) institutional dollars 0.00  Explanatory Notes n/a  Providing or subsidizing the cransition to an online enverage amount in (a)(1) institutional dollars	Amount in (a)(2) dollars, if applicable \$0.00	nardware to students, such thnology fees.  Amount in (a)(3) dollars, if applicable \$ 0.00
Covering the cost of provi as laptops or tablets, or co Amount in (a)(1) institutional dollars \$ 0.00 Explanatory Notes n/a	Amount in (a)(2) dollars, if applicable \$0.00  he costs of high-speed intervironment.  Amount in (a)(2) dollars, if applicable	nardware to students, such thnology fees.  Amount in (a)(3) dollars, if applicable \$0.00  net to students or faculty to Amount in (a)(3) dollars, if applicable

Using Emergency Financial Aid Grants to cover student outstanding account

Subsidizing off-campus housing costs due to dormitory closures or decisions to limit housing to one student per room; subsidizing housing costs to reduce housing density; paying for hotels or other off-campus housing for students who need to be isolated; paying travel expenses for students who need to leave campus early due to coronavirus infections or campus interruptions.

Amount in (a)(1) institutional dollars \$16,408.75

Amount in (a)(2) dollars, if applicable \$300.96

Amount in (a)(3) dollars, if applicable \$0.00

	The primary use of these funds was to support our isolation dormitory (Brown Hall) - utilities, staff payroll, and fuel.  Absidizing food service to reduce density in eating facilities, to provide pre-							
	,							
The primary use of these funds was to support our isolation dormitory (Brown Hall) - utilities, staff payroll, and fuel.  Subsidizing food service to reduce density in eating facilities, to provide prepackaged meals, or to add hours to food service operations to accommodate								
		//						
such as those for hiring mo								
The Consolidated Appropriations Active expanded the allowable uses of funds T84.425K; 84.425L; 84.425M). Specthe acquisition of real property, renove the coronavirus. Before commencing (a)(2) grant funds, grantees must receil continuous in explanatory notes, title(s) of Amount in (a)(2) dollars, if applicable	, 2022 (P.L. 117-103), signed into law be for IHEs that received funds under the cifically, IHEs that received HEERF (a)(2) ations, or construction related to preven any renovations, construction, or real proventive approval for the project from the De	by President Biden on March 15, 2022, HEERF (a)(2) programs (ALN 84.425J; ) grant funds now may expend them on nting, preparing for, and responding to roperty projects supported by HEERF partment.						
(such as laboratory equipm	nent or computers) to reduce plies during a single class pe							
Amount in (a)(1) institutional dollars $\$ 0.00$	Amount in (a)(2) dollars, if applicable \$ 0.00	Amount in (a)(3) dollars, if applicable \$0.00						
Explanatory Notes n/a								

responsibilities.		
Amount in (a)(1) institutional dollars $$0.00$	Amount in (a)(2) dollars, if applicable \$ 0.00	Amount in (a)(3) dollars, if applicable \$ 0.00
Explanatory Notes n/a		
Purchasing leasing or ren	ting additional equipment o	r software to enable
	iding campus wi-fi access or	
Amount in (a)(1) institutional dollars $$0.00$	Amount in (a)(2) dollars, if applicable $$0.00$	Amount in (a)(3) dollars, if applicable $$0.00$
Explanatory Notes n/a		
		11-
accordance with public he	activities here. To the extent that camp	
Explanatory Notes The primary expenses are re equipment and staff payroll.	lated to campus safety and oper	rations, medical supplies &
receive a financial aid adju	th to financial aid applicants stment due to the recent un tudent, or other circumstand tion Act of 1965.	employment of a family
Amount in (a)(1) institutional dollars $$0.00$	Amount in (a)(2) dollars, if applicable $\$0.00$	Amount in (a)(3) dollars, if applicable \$0.00
Explanatory Notes		
		//

Purchasing faculty and staff training in online instruction; or paying additional

funds to staff who are providing training in addition to their regular job

Replacing lost revenue from all sources.

Please see the Department's HEERF Lost Revenue FAQs (March 19, 2021) for more information regarding what may be appropriately included in an estimate of lost revenue.

Amount in (a)(1) institutional dollars \$22,281.24

Amount in (a)(2) dollars, if applicable \$0.00

Explanatory Notes

The primary use of these funds was for auxiliary lost revenue.

### Other Uses of (a)(1) Institutional Portion funds.

Amount in (a)(1) institutional dollars \$34.669.00

**Explanatory Notes** 

The primary use was to pay for COVID related litigation expenses.

#### Other uses of (a)(2) or (a)(3) funds, if applicable.

Amount in (a)(2) dollars, if applicable \$ 9,266.50

Amount in (a)(3) dollars, if applicable \$0.00

Explanatory Notes

\$9,266.50 was used for legal costs related to COVID litigation.

#### Annual Institutional Expenditures for each Program

Amount in (a)(1) institutional dollars \$149,532.45

Amount in (a)(2) dollars, if applicable \$49.954.00

Amount in (a)(3) dollars, if applicable \$0.00

#### Total of Institutional Annual Expenditures

Amount in all institutional dollars \$199,486.45

### **Lost Revenue**

Estimate how much of the lost revenue reported above came from revenue lost from each of the following sources:

These categories are the categories described in Question 3 of the HEERF Lost Revenue FAQs (March 19, 2021, available at https://www2.ed.gov/about/offices/list/ope/heerflostrevenuefaqs.pdf).

Academic Resources Unpaid student accounts receivable or other student

Room and board

Enrollment declines, including reduced tuition.

Supported research

\$ 0.00

account debts (including tuition, fees, and institutional charges) Estimated Amount

\$0.00

Estimated Amount \$0.00

fees, and institutional charges Estimated Amount \$0.00 Estimated Amount \$ 0.00

Summer terms and camps

Estimated Amount \$ 0.00

Auxiliary services sources

Estimated Amount \$62,667.78

Cancelled ancillary events

Estimated Amount \$ 0.00

Disruption of food service

Estimated Amount \$ 0.00

**Dormitory services** 

Estimated Amount \$ 0.00

Childcare services

Estimated Amount \$ 0.00

Use of facilities or venues, including external events such as weddings, receptions, or conferences (other

than facilities associated with sectarian instruction or religious worship)

Estimated Amount \$0.00

Bookstore revenue

Estimated Amount \$ 0.00

Parking revenue

Estimated Amount \$ 0.00

Lease revenue

Total (a)(2) lost

revenue funds

Estimated Amount \$ 0.00

**Royalties** 

Estimated Amount \$ 0.00

Other operating revenue

Estimated Amount \$ 0.00

Total (a)(1) lost revenue funds

\$22,281.24 \$40,386.54

Total (a)(3) lost revenue funds

\$0.00

TOTAL LOST
REVENUE HEERF

\$62,667.78

Estimated amounts need to sum to amounts reported in

9a

Brief description

The primary use of these funds was to replace auxiliary revenue in these departments: Arts Center, Norris Center, Athletics, Central Stores, Walker Cisler Center, Health Care Center and the Galley.

#### **Enrollment - Academic**

10) Provide the unduplicated count of students who were enrolled at least once as a degree/certificate seeking student within the reporting period and their enrollment status at the end reporting period. The three statuses (completed, withdrawn, and still enrolled) need to add up to the total number of students enrolled.

# Enrollment status for all degree/certificate-seeking students for the current reporting period

a) Complete the following table for the applicable reporting period

	Number of degree/certificate seeking students	Number of degree/certificate seeking students who completed a program at your institution during the reporting period	Number of degree/certificate seeking students who did not complete during the reporting period but were still enrolled at your institution (i.e., last enrollment record at the end of the reporting period is not a withdraw record)	de; se w y re re
Academic level UNDERGRADUATE STUDENTS For students in both undergraduate and graduate categories, classify as a graduate student	Number 1,893	Number 344	Number 1,244	N: 3
Academic level GRADUATE STUDENTS For students in both undergraduate	Number O	Number O	Number O	N <sub>1</sub>

and graduate categories, classify as a graduate student				
Pell grant status (undergraduates only) PELL GRANT RECIPIENTS Designate the student as a Pell grant recipient if the student was a Pell grant recipient at any time within the applicable reporting period	Number 679	Number 110	Number 437	N <sub>1</sub>
Pell grant status (undergraduates only) NON-PELL GRANT RECIPIENTS Designate the student as a Pell grant recipient if the student was a Pell grant recipient at any time within the applicable reporting period	Number 1,214	Number 234	Number 807	N <sub>1</sub>
Enrollment intensity PART-TIME For students who had multiple enrollment intensities, classify as full-time	Number 280	Number 82	Number 116	N: 8.
Enrollment intensity FULL-TIME For students who had multiple enrollment intensities, classify as full-time	Number 1,613	Number 262	Number 1,128	N <sub>1</sub> 2

## **Enrollment - Race**

10) Provide the unduplicated count of students who were enrolled at least once as a degree/certificate seeking student within the reporting period and their enrollment status at the end reporting period. The three statuses (completed, withdrawn, and still enrolled) need to add up to the total number of students enrolled.

Enrollment status for all degree/certificate-seeking students for the current reporting period

# a) Complete the following table for the applicable reporting period

	Number of degree/certificate seeking students	Number of degree/certificate seeking students who completed a program at your institution during the reporting period	Number of degree/certificate seeking students who did not complete during the reporting period but were still enrolled at your institution (i.e., last enrollment record at the end of the reporting period is not a withdraw record)	deg see w yo rec rec of
Race/ethnicity (IPEDS categories) AMERICAN INDIAN OR ALASKA NATIVE	Number 105	Number 30	Number 60	
Race/ethnicity (IPEDS categories) ASIAN	Number 12	Number 4	Number 8	
Race/ethnicity (IPEDS categories) BLACK OR AFRICAN AMERICAN	Number 13	Number 3	Number 8	
Race/ethnicity (IPEDS categories) HISPANIC/LATINO	Number 19	Number 6	Number 10	
Race/ethnicity (IPEDS categories) NATIVE HAWAIIAN OR OTHER PACIFIC ISLANDER	Number O	Number O	Number O	
Race/ethnicity (IPEDS categories)	Number 740	Number 245	Number 414	

WHITE				
Race/ethnicity (IPEDS categories) TWO OR MORE RACES	Number O	Number O	Number O	
Race/ethnicity (IPEDS categories) RACE/ETHNICITY UNKNOWN	Number 984	Number 45	Number 736	
Race/ethnicity (IPEDS categories) NONRESIDENT ALIEN	Number 20	Number 11	Number 8	

# **Enrollment - Gender/Age**

10) Provide the unduplicated count of students who were enrolled at least once as a degree/certificate seeking student within the reporting period and their enrollment status at the end reporting period. The three statuses (completed, withdrawn, and still enrolled) need to add up to the total number of students enrolled.

Enrollment status for all degree/certificate-seeking students for the current reporting period

a) Complete the following table for the applicable reporting period

	Number of degree/certificate seeking students	Number of degree/certificate seeking students who completed a program at your institution during the reporting period	Number of degree/certificate seeking students who did not complete during the reporting period but were still enrolled at your institution (i.e., last enrollment record at the end of the reporting period is not a withdraw record)	degr seel v cc win you c recc rep a e recc of t
Gender (IPEDS categories) WOMEN	Number	Number	Number	Nun
	1,016	177	679	16(
Gender (IPEDS categories) MEN	Number	Number	Number	Nun
	877	167	565	<b>14</b> !
Age (IPEDS categories) AGES 25 AND OLDER	Number	Number	Number	Nun
	296	80	144	72
Age (IPEDS categories) AGES 24 AND YOUNGER	Number	Number	Number	Nun
	1,597	264	1,100	23:
Age (IPEDS categories) AGE NOT AVAILABLE IN ADMINISTRATIVE RECORDS (E.G., IPEDS, FAFSA, ETC.)	Number	Number	Number	Nun
	O	O	O	O

FTE Positions ^

11) Provide the number of full-time equivalent (FTE) positions as of the listed reporting dates by IPEDS categories. (The number of FTE positions includes all staff regardless of whether the position is funded by Federal, State, local, or other funds—including instructional and non-instructional staff and contractors—and equals the sum of the number of full-time positions plus the full-time equivalent of the number of part-time positions).

#### Instructional Staff

An occupational category that is comprised of staff who are either: 1) Primarily Instruction or 2) Instruction combined with research and/or public service. The intent of the Instructional Staff category is to include all individuals whose primary occupation includes instruction at the institution.

Full-time equivalent (FTE) positions as of November 1, 2022

106

Non-Instructional Staff

Full-time equivalent (FTE) positions as of November 1, 2022

197

## **Accreditor Approval**

- Did your institution receive approval from your primary accreditor to offer distance education after the start of the national emergency?
- a) Did your institution receive temporary approval from your primary accreditor to offer distance education?



Did your institution receive permanent approval from your primary accreditor to offer distance education?



 Provide the name of your institution's primary accreditor that provided temporary and/or permanent approval

Higher Learning Commission (HLC) - University's distance education delivery approval was in place prior to th

d) Are you accredited by an agency that does not have distance education within its scope of recognition and therefore relied on COVID-19 flexibilities to offer distance education?



Website Policies | API Documentation | Glossary | About the Data | Grantee Help | Data Download ED.gov