This site is being upgraded. It's an early, in-progress version of an improved ESF Transparency Portal.

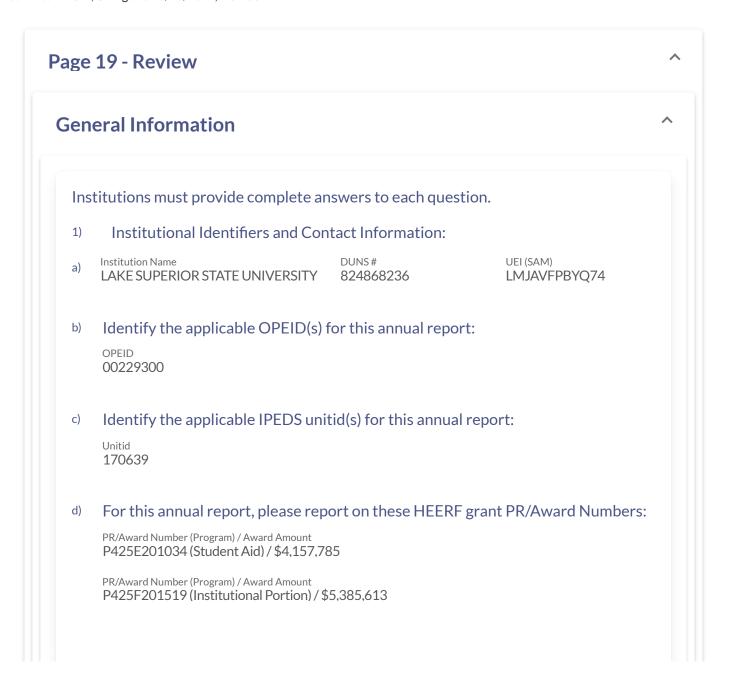


ESF / ESF Reporting / HEER - 824868236 - Year Four - Page 19 - Review

HEER

Recipient Reporting Data Collection - Year Four

Submitted: Cox, Georgiana - 6/20/2024, 2:39:38 PM



& III funds available prior to the end of the reporting period, making this your final annual report?

If your institution did not expend all available HEERF grant funds by the end of the reporting period, and will not have any HEERF expenditures to report after the current reporting period (including, for example, because funds have expired), please respond "YES" indicating that this will be your final annual report.

Websites

• •

- 3) Reporting on institution websites:
 - a) HEERF quarterly reporting webpage URL:

Quarterly Reporting URL https://www.lssu.edu/institutional-research/heerf-fund-reports/

Student and Institutional Portion Reporting: Provide all active website URLs posted by your campus, or by the institution on behalf of your campus(es), as required by the public posting requirement from the May 13, 2021 notice in the Federal Register² for the student and institutional portion including any active URLs that provide archived information.³

Student and Institutional Portion URL https://www.lssu.edu/institutional-research/heerf-fund-reports/

(https://www2.ed.gov/about/offices/list/ope/heerfquarterlyreport2022.pdf)

How Aid Helped

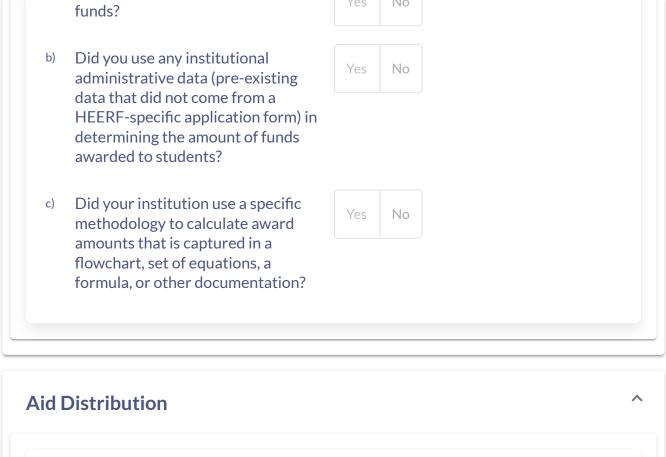


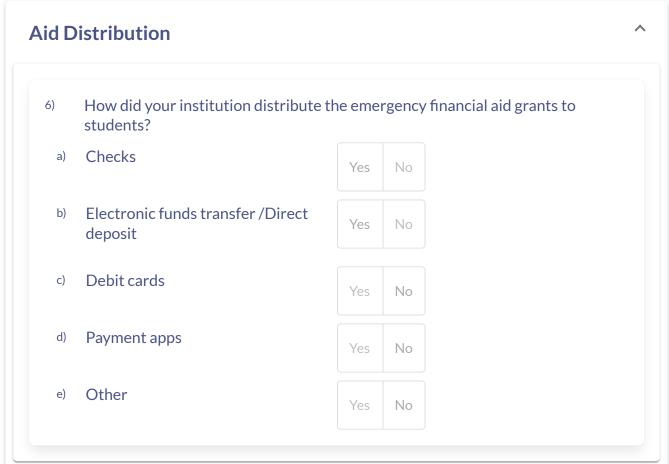
- 4) How has HEERF helped your institution and your students?
 - a) HEERF enabled my institution to continue offering planned programs (i.e., programs of study listed in our course catalog) that were at risk of discontinuation due to pandemic-related factors

²See https://www.federalregister.gov/d/2021-10196

³Include active landing/portal page(s) for quarterly reporting webpage(s). In addition, report any active quarterly reporting webpage(s) not referenced or linked from landing or portal pages including those that were published prior to quarterly reporting guidance

	Disagree	Neutral	Agree	Strongly agree	N/A	Unable to Determine
						uition, fees, books, supplies grants, merit scholarships)
HEERF en with electi	•				led by	providing them
itrongly disagree	Disagree	Neutral	Agree	Strongly agree	N/A	Unable to Determine
	out due to p			students enrol factors by prov		o were at risk of direct financial
Strongly disagree	Disagree	Neutral	Agree	Strongly agree	N/A	Unable to Determine
contractor		lary levels		faculty, staff, e ere at risk of un		
contractor	s at full sal	lary levels		***		
contractor pandemic- strongly disagree HEERF en	rs at full sale related factoring Disagree abled my ir	lary levels ctors Neutral	Agree to purch	ere at risk of un	N/A sts, hea	yment due to Unable to Determine
contractor pandemic- strongly disagree HEERF en	rs at full sale related factoring Disagree abled my ir	lary levels ctors Neutral	Agree to purch	Strongly agree	N/A sts, hea	yment due to Unable to Determine
contractor pandemic- Strongly disagree HEERF en and the he	Disagree abled my interest and the care not a second control of th	Neutral nstitution eeded to h	Agree to purch	Strongly agree hase COVID testents and facul	N/A sts, heaty	Unable to Determine
contractor pandemic- Strongly disagree HEERF en and the he	Disagree abled my interest and the care not a second control of th	Neutral nstitution eeded to h	Agree to purch	Strongly agree hase COVID testents and facul	N/A sts, heaty	Unable to Determine





Emergency Grants - Guidance

. ,	Bid your institution provide any
	instructions, directions, or guidance
	to students (e.g., FAQs) about the
	emergency financial aid grants upon
	dishursement?

Yes No

Emergency Grants - Counts, Student, and Institution Funds

What percentage of students received emergency grants and how much did students receive in emergency grants by fund type and student type?

Note: Institutions must provide complete answers to each question.

a) Complete the following table:

When IPEDS definitions apply (categories labeled with "(IPEDS categories)" in the form), use the same category for each student that is used to report to IPEDS. For the second and third annual HEERF reports (reporting on calendar years 2021 and 2022 in early 2022 and early 2023 respectively), if a student is not reported to IPEDS, for example because they are not enrolled for credit in courses that could lead to an award, then report that student under "Students not categorized in IPEDS." In the fourth, and fifth annual HEERF reports "Students not categorized in IPEDS" will no longer be an option in the form and institutions will need to track all of their students (regardless of if they would be included in IPEDS enrollment counts) and categorize them using the IPEDS classification methodology

Emergency Financial Aid Grants Awarded to Students: Report only disbursements related to Emergency Financial Aid Grants including using those grants to satisfy outstanding accounts. Any disbursements unrelated to Emergency Financial Aid Grants should not be included in the reported expenditures

	Undergraduate ₆ full-time ₈ Pell grant recipients ₉	Undergraduate ₆ full-time ₈ Non- Pell grant recipients ₁₀	Undergraduate ₆ part-time Pell grant recipients	Undergraduate ₆ part-time Non- Pell grant recipients	Gra full reci
Number of Students How many students were enrolled? (unduplicated count for the reporting period)	Number 536	Number 1,032	Number 67	Number 533	Numb [©] O

	full-time ₈ Pell grant recipients ₉	full-time ₈ Non- Pell grant recipients ₁₀	Undergraduate ₆ part-time Pell grant recipients	part-time Non- Pell grant recipients	Gra full reci
Number of HEERF Student Recipients - Emergency Grants to Students (unduplicated) How many students received HEERF emergency financial aid grants? (unduplicated across all HEERF sections)	Number O	Number O	Number O	Number O	Numb ⁽
HEERF (a)(1) Student Aid Portion Amount Disbursed What was the amount disbursed directly to students as Emergency Financial Aid Grants?	Amount	Amount	Amount	Amount	Amoui
	\$ 0.00	\$ 0.00	\$ 0.00	\$ 0.00	\$ 0.0
HEERF (a)(1) Student Aid Portion Amount Disbursed What was the amount of Emergency Financial Aid Grants applied to	Amount	Amount	Amount	Amount	Amoui
	\$ 0.00	\$ 0.00	\$ 0.00	\$ 0.00	\$ 0.0

	full-time ₈ Pell grant recipients ₉	full-time ₈ Non- Pell grant recipients ₁₀	Undergraduate ₆ part-time Pell grant recipients	part-time Non- Pell grant recipients	Gra full reci
satisfy student's outstanding account balance upon receiving affirmative written consent from students to do so? If funds were not used for this purpose, report \$0. Include only amounts that benefited students who directly received Emergency Financial Aid Grants.					
HEERF (a)(1) Institutional Portion Amount Disbursed What was the amount disbursed directly to students as Emergency Financial Aid Grants?	Amount	Amount	Amount	Amount	Amoui
	\$0.00	\$0.00	\$0.00	\$0.00	\$ 0.0
HEERF (a)(1) Institutional Portion Amount Disbursed	Amount	Amount	Amount	Amount	Amoui
	\$ 0.00	\$ 0.00	\$ 0.00	\$ 0.00	\$ 0.0

	full-time ₈ Pell grant recipients ₉	full-time ₈ Non- Pell grant recipients ₁₀	Undergraduate ₆ part-time Pell grant recipients	part-time Non- Pell grant recipients	Gra ful reci
What was the amount of Emergency Financial Aid Grants applied to satisfy student's outstanding account balances upon receiving affirmative written consent from students to do so? If funds were not used for this purpose, report \$0. Include only amounts that benefited students who directly received Emergency Financial Aid Grants. If funds were used to discharge account balances as lost revenue using institutional funds without affirmative written consent, do not report here, report in 9b as unpaid	-	recipients ₁₀	grant recipients	recipients	

	full-time ₈ Pell grant recipients ₉	full-time ₈ Non- Pell grant recipients ₁₀	Undergraduate ₆ part-time Pell grant recipients	part-time Non- Pell grant recipients	Gra full reci
student accounts receivable or other student account debts.					

⁶For students in both undergraduate and graduate categories, classify as a graduate student.

Emergency Grants - (a)(2), (a)(3), and (a)(4) Funds

- What percentage of students received emergency grants and how much did students receive in emergency grants by fund type and student type?

 Note: Institutions must provide complete answers to each question.
- a) Complete the following table:

When IPEDS definitions apply (categories labeled with "(IPEDS categories)" in the form), use the same category for each student that is used to report to IPEDS. For the second and third annual HEERF reports (reporting on calendar years 2021 and 2022 in early 2022 and early 2023 respectively), if a student is not reported to IPEDS, for example because they are not enrolled for credit in courses that could lead to an award, then report that student under "Students not categorized in IPEDS." In the fourth, and fifth annual HEERF reports "Students not categorized in IPEDS" will no longer be an option in the form and institutions will need to track all of their students (regardless of if they would be included in IPEDS enrollment counts) and categorize them using the IPEDS classification methodology

Emergency Financial Aid Grants Awarded to Students: Report only disbursements related to Emergency Financial Aid Grants including using those grants to satisfy outstanding accounts. Any disbursements unrelated to Emergency Financial Aid Grants should not be included in the reported expenditures

	Undergraduate ₆ full-time ₈ Pell grant recipients ₉	Undergraduate ₆ full-time ₈ Non- Pell grant recipients ₁₀	Undergraduate ₆ part-time Pell grant recipients	Undergraduate ₆ part-time Non- Pell grant recipients	Gradua full-tim recipier
--	--	--	---	---	--------------------------------

⁷Students that are not considered undergraduate or graduate students, for example, non-credit students.

⁸For students who had multiple enrollment intensities, classify as full-time.

⁹Designate the student as a Pell grant recipient if the student was a Pell grant recipient at any time within the applicable reporting period.

¹⁰Includes non-FAFSA filers.

	full-time ₈ Pell grant recipients ₉	full-time ₈ Non- Pell grant recipients ₁₀	Undergraduate ₆ part-time Pell grant recipients	part-time Non- Pell grant recipients	Gradu full-tii recipie
HEERF (a)(2) Amount Disbursed (HBCUs, TCCUs, MSIs, and SIP) What was the amount disbursed directly to students as Emergency Financial Aid Grants? If funds were not used for this purpose, report \$0.	Amount	Amount	Amount	Amount	Amount
	\$ 0.00	\$ 0.00	\$ 0.00	\$ 0.00	\$ 0.00
HEERF (a)(2) Amount Disbursed (HBCUs, TCCUs, MSIs, and SIP) What was the amount of Emergency Financial Aid Grants applied to satisfy student's outstanding account balances upon receiving	Amount	Amount	Amount	Amount	Amount
	\$ 0.00	\$ 0.00	\$ 0.00	\$ 0.00	\$ 0.00

	full-time ₈ Pell	full-time ₈ Non-	Undergraduate ₆	part-time Non-	Gradua
	grant	Pell grant	part-time Pell	Pell grant	full-tim
	recipients ₉	recipients ₁₀	grant recipients	recipients	recipier
affirmative					
written					
consent					
from					
students to					
do so? If					
funds were					
not used					
for this					
purpose,					
report \$0.					
Include					
only					
amounts					
that					
benefited					
students					
who					
directly					
received					
Emergency					
Financial					
Aid Grants.					
If funds were					
used to					
discharge					
account					
balances as lost					
revenue using					
institutional					
funds without					
affirmative written consent,					
do not report					
here, report in 9b					
as unpaid					
student accounts					
receivable or					
other student					
account debts.					

Emergency Grants - Min/Max, Calculated Totals, and Averages



- What percentage of students received emergency grants and how much did students receive in emergency grants by fund type and student type?

 Note: Institutions must provide complete answers to each question.
- a) Complete the following table:

When IPEDS definitions apply (categories labeled with "(IPEDS categories)" in the form), use the same category for each student that is used to report to IPEDS. For the second and third annual HEERF reports (reporting on calendar years 2021 and 2022 in early 2022 and early 2023 respectively), if a student is not reported to IPEDS, for example because they are not enrolled for credit in courses that could lead to an award, then report that student under "Students not categorized in IPEDS." In the third, fourth, and fifth annual HEERF reports "Students not categorized in IPEDS" will no longer be an option in the form and institutions will need to track all of their students (regardless of if they would be included in IPEDS enrollment counts) and categorize them using the IPEDS classification methodology

Emergency Financial Aid Grants Awarded to Students: Report only disbursements related to Emergency Financial Aid Grants including using those grants to satisfy outstanding accounts. Any disbursements unrelated to Emergency Financial Aid Grants should not be included in the reported expenditures

	Undergraduate ₆ full-time ₈ Pell grant recipients ₉	Undergraduate ₆ full-time ₈ Non- Pell grant recipients ₁₀	Undergraduate ₆ part-time Pell grant recipients	Undergraduate ₆ part-time Non- Pell grant recipients	Graduat full-time recipien
Minimum and maximum award Minimum	Amount \$ 0.00	Amount \$ 0.00	Amount \$ 0.00	Amount \$ 0.00	Amount \$ 0.00
(non-zero amount) combined (combined					

⁷Students that are not considered undergraduate or graduate students, for example, non-credit students.

 $^{^8}$ For students who had multiple enrollment intensities, classify as full-time.

 $^{^{9}}$ Designate the student as a Pell grant recipient if the student was a Pell grant recipient at any time within the applicable reporting period.

¹⁰Includes non-FAFSA filers.

 $^{^{13}}$ Do NOT include funds from the Institutional Resilience and Expanded Postsecondary Opportunity (IREPO) funds as part of this annual performance report.

	full-time ₈ Pell grant recipients ₉	full-time ₈ Non- Pell grant recipients ₁₀	Undergraduate ₆ part-time Pell grant recipients	part-time Non- Pell grant recipients	Graduat full-time recipien
across HEERF funds) amount awarded to any one student who received any HEERF funds.					
Minimum and maximum award Maximum combined (combined across HEERF funds) amount awarded to any one student who received any HEERF funds.	Amount	Amount	Amount	Amount	Amount
	\$ 0.00	\$ 0.00	\$ 0.00	\$ 0.00	\$ 0.00
HEERF Amount of Grants Disbursed What was the amount of grants disbursed to students through all	Amount	Amount	Amount	Amount	Amount
	\$0.00	\$0.00	\$0.00	\$0.00	\$0.00

	full-time ₈ Pell grant recipients ₉	full-time ₈ Non- Pell grant recipients ₁₀	Undergraduate ₆ part-time Pell grant recipients	part-time Non- Pell grant recipients	Graduat full-time recipien
HEERF funds?					
Average HEERF Amount Awarded Among students who received HEERF emergency financial aid grants, what was the average award amount per student?	Amount	Amount	Ama::nt	Amount	Amount

⁶For students in both undergraduate and graduate categories, classify as a graduate student.

Emergency Grants - Title IV

What percentage of students received emergency grants and how much did students receive in emergency grants by fund type and student type?

Note: Institutions must provide complete answers to each question.

⁷Students that are not considered undergraduate or graduate students, for example, non-credit students.

 $^{^8}$ For students who had multiple enrollment intensities, classify as full-time.

 $^{^{9}}$ Designate the student as a Pell grant recipient if the student was a Pell grant recipient at any time within the applicable reporting period.

¹⁰Includes non-FAFSA filers.

eligible throughout their enrollment during the reporting period?

Enrolled Students Not Eligible

522

Based on the Department's Final Regulations issued on May 14, 2021 (86 FR 26608, available at https://www.federalregister.gov/d/2021-10190), students are not required to be eligible for Title IV student financial aid in order to receive HEERF emergency financial aid grants. Title IV eligibility for this question is based on the number of students for whom the institution has received an Institutional Student Information Record (ISIR) plus the number of students who completed any alternative form developed by the institution. In reporting these data, students should be classified as Title IV eligible if they were determined to be Title IV eligible at any point during the reporting period.

- The percentage of students enrolled in your institution who were NOT Title IV eligible throughout their enrollment during the reporting period is Percentage of Enrolled Students Not Eligible 23.98%
- c) Among students who received emergency financial aid grants, how many were NOT Title IV eligible throughout their enrollment during the reporting period?

 Students Not Eligible Who Received Grants
 0
 - The percentage of students who received emergency financial aid grants who were not Title IV eligible throughout their enrollment during the reporting period is

 Percentage of Students Not Eligible Who Received Grants
 0.00%

Emergency Grants - Race/Ethnicity

8) What percentage of students received emergency grants and how much did students receive in emergency grants by fund type and student type?

Note: Institutions must provide complete answers to each question.

grants, and how much grant aid did the students receive by IPEDS race/ethnicity categories?

Race/Ethnicity (IPEDS categories)	Enrolled student count (unduplicated)	Number of students who received at least one Emergency Financial Aid Grant (unduplicated)	What was the total amount of Emergency Financial Aid Grants disbursed to students through all HEERF funds?	Average HEERF Amount Awarded
American Indian or Alaska Native	Count 187	Number O	Amount \$0.00	Ama::nt
Asian	Count 21	Number O	Amount \$0.00	Λ
Black or African American	Count 40	Number O	Amount \$0.00	A mai int
Hispanic/Latino	Count 12	Number 0	Amount \$0.00	۸
Native Hawaiian or Other Pacific Islander	Count 3	Number O	Amount \$0.00	A mai int
White	Count 1,564	Number O	Amount \$0.00	Amount
Two or more races	Count 116	Number O	Amount \$0.00	∆mount
Race/ethnicity unknown	Count 114	Number 0	Amount \$ 0.00	∧ mount
Nonresident alien				

Students not categorized in IPEDS	Count O	Number O	Amount \$ 0.00	Amount
-----------------------------------	------------	-------------	-------------------	--------

Emergency Grants - Gender and Age

- What percentage of students received emergency grants and how much did students receive in emergency grants by fund type and student type?

 Note: Institutions must provide complete answers to each question.
 - e) What number of students were enrolled, what number received emergency grants, and how much grant aid did the students receive by IPEDS gender categories?

Gender/Age (IPEDS categories)	Enrolled student count (unduplicated)	Number of students who received at least one Emergency Financial Aid Grant (unduplicated)	What was the total amount of grants disbursed to students through all HEERF funds?	Average HEERF Amount Awarded
Men	Count 948	Number O	Amount \$ 0.00	Amount
Women	Count 1,229	Number O	Amount \$ 0.00	Amount
Students not categorized in IPEDS	Count O	Number O	Amount \$ 0.00	Amount

f) What number of students were enrolled, what number received emergency grants and how much grant aid did the students receive by IPEDS age categories?

Institutions should follow IPEDS Fall enrollment guidelines (https://nces.ed.gov/ipeds/use-the-data/survey-components/8/fall-enrollment) for when to capture a student's age. For example, institutions operating on a traditional academic year calendar (semester, trimester, quarter, or 4-1-4) report Fall enrollment as of the

program or that enrolls students on a continuous basis (referred to as program reporters) report Fall enrollment as students enrolled any time during the period August 1 and October 31.

Ages 25 and older	Count 341	Number O	Amount \$ 0.00	Amount
Ages 24 and younger	Count 1,836	Number O	Amount \$ 0.00	Amount
Age not available in administrative records (e.g., IPEDS, FAFSA, etc.)	Count O	Number O	Amount \$ 0.00	Amount

Institutional Expenditures



- 9) Institutional expenditures
- a) Provide the total amount of HEERF funds expended during the reporting period on each of the following categories:

Providing additional Emergency Financial Aid Grants to students.

Amount in (a)(1) institutional do... \$0.00

Amount in (a)(2) dollars, if applic... \$0.00

Amount in (a)(3) dollars, if applic... \$0.00

Explanatory Notes

LSSU did not have any HEERF expenditures during year 4; we only drew cash from G5 during year 4. LSSU had originally issued 2 student relief grants in 2022 but the checks were never cashed, so we cancelled those



Using Emergency Financial Aid Grants to cover student outstanding account balances for costs such as debt forgiveness, room, board, tuition, or fees.

Amount in (a)(1) institutional do... \$0.00

Amount in (a)(2) dollars, if applic... \$0.00

Amount in (a)(3) dollars, if applic... \$0.00

cash from G5 during year 4. LSSU had originally issued 2 student relief grants in 2022 but the checks were never cashed, so we cancelled those



Indirect cost recovery/facilities and administrative costs charged on the grants.

Amount in (a)(1) institutional do... \$0.00

Amount in (a)(2) dollars, if applic... \$0.00

Amount in (a)(3) dollars, if applic... \$0.00

Explanatory Notes

LSSU did not have any HEERF expenditures during year 4; we only drew cash from G5 during year 4. LSSU had originally issued 2 student relief grants in 2022 but the checks were never cashed, so we cancelled those



Covering the cost of providing additional technology hardware to students, such as laptops or tablets, or covering the added cost of technology fees.

Amount in (a)(1) institutional do... \$0.00

Amount in (a)(2) dollars, if applic... \$ 0.00

Amount in (a)(3) dollars, if applic... \$ 0.00

Explanatory Notes

LSSU did not have any HEERF expenditures during year 4; we only drew cash from G5 during year 4. LSSU had originally issued 2 student relief grants in 2022 but the checks were never cashed, so we cancelled those



Providing or subsidizing the costs of high-speed internet to students or faculty to transition to an online environment.

Amount in (a)(1) institutional do... \$ 0.00

Amount in (a)(2) dollars, if applic... \$ 0.00

Amount in (a)(3) dollars, if applic... \$ 0.00

Explanatory Notes

LSSU did not have any HEERF expenditures during year 4; we only drew cash from G5 during year 4. LSSU had originally issued 2 student relief grants in 2022 but the checks were never cashed, so we cancelled those



Subsidizing off-campus housing costs due to dormitory closures or decisions to limit housing to one student per room; subsidizing housing costs to reduce housing density; paying for hotels or other off-campus housing for students who need to be isolated; paying travel expenses for students who need to leave campus early due to coronavirus infections or campus interruptions.

Amount in (a)(1) institutional do... \$0.00

Amount in (a)(2) dollars, if applic... \$ 0.00

Amount in (a)(3) dollars, if applic... \$ 0.00

cash from G5 during year 4. LSSU had originally issued 2 student relief grants in 2022 but the checks were never cashed, so we cancelled those



Subsidizing food service to reduce density in eating facilities, to provide pre-packaged meals, or to add hours to food service operations to accommodate social distancing.

Amount in (a)(1) institutional do... \$ 0.00

Amount in (a)(2) dollars, if applic... \$ 0.00

Amount in (a)(3) dollars, if applic... \$ 0.00

Explanatory Notes

LSSU did not have any HEERF expenditures during year 4; we only drew cash from G5 during year 4. LSSU had originally issued 2 student relief grants in 2022 but the checks were never cashed, so we cancelled those



Costs related to operating additional class sections to enable social distancing, such as those for hiring more instructors and increasing campus hours of operations.

Amount in (a)(1) institutional do... \$0.00

Amount in (a)(2) dollars, if applic... \$ 0.00

Amount in (a)(3) dollars, if applic... \$ 0.00

Explanatory Notes

LSSU did not have any HEERF expenditures during year 4; we only drew cash from G5 during year 4. LSSU had originally issued 2 student relief grants in 2022 but the checks were never cashed, so we cancelled those



Construction, Renovation, and Real Property Projects.

The Consolidated Appropriations Act, 2022 (P.L. 117-103), signed into law by President Biden on March 15, 2022, expanded the allowable uses of funds for IHEs that received funds under the HEERF (a)(2) programs (ALN 84.425J; T84.425K; 84.425L; 84.425M). Specifically, IHEs that received HEERF (a)(2) grant funds now may expend them on the acquisition of real property, renovations, or construction related to preventing, preparing for, and responding to the coronavirus. Before commencing any renovations, construction, or real property projects supported by HEERF (a)(2) grant funds, grantees must receive approval for the project from the Department. Include in explanatory notes, title(s) of construction, renovation, and real property projects.

Amount in (a)(2) dollars, if applicable \$0.00

Explanatory Notes

LSSU did not have any HEERF expenditures during year 4; we only drew cash from G5 during year 4. LSSU had originally issued 2 student relief grants in 2022 but the checks were never cashed, so we cancelled those



Purchasing, leasing, or renting additional instructional equipment and supplies (such as laboratory equipment or computers) to reduce the number of students sharing equipment or supplies during a single class period and to provide time for disinfection between uses.

\$0.00 \$0.00 \$0.00

Explanatory Notes

LSSU did not have any HEERF expenditures during year 4; we only drew cash from G5 during year 4. LSSU had originally issued 2 student relief grants in 2022 but the checks were never cashed, so we cancelled those



Purchasing faculty and staff training in online instruction; or paying additional funds to staff who are providing training in addition to their regular job responsibilities.

Amount in (a)(1) institutional do... \$0.00

Amount in (a)(2) dollars, if applic... \$ 0.00

Amount in (a)(3) dollars, if applic... \$ 0.00

Explanatory Notes

LSSU did not have any HEERF expenditures during year 4; we only drew cash from G5 during year 4. LSSU had originally issued 2 student relief grants in 2022 but the checks were never cashed, so we cancelled those



Purchasing, leasing, or renting additional equipment or software to enable distance learning, or upgrading campus wi-fi access or extending open networks to parking lots or public spaces, etc.

Amount in (a)(1) institutional do... \$0.00

Amount in (a)(2) dollars, if applic... \$ 0.00

Amount in (a)(3) dollars, if applic... \$0.00

Explanatory Notes

LSSU did not have any HEERF expenditures during year 4; we only drew cash from G5 during year 4. LSSU had originally issued 2 student relief grants in 2022 but the checks were never cashed, so we cancelled those



Implementing evidence-based practices to monitor and suppress coronavirus in accordance with public health guidelines.

Include campus safety and operations activities here. To the extent that campus safety and operations were not evidence-based, describe those activities in the explanatory notes field.

Amount in (a)(1) institutional do... \$ 0.00

Amount in (a)(2) dollars, if applic...

Amount in (a)(3) dollars, if applic... \$0.00

¥ 0.00

\$ 0.00

Explanatory Notes

LSSU did not have any HEERF expenditures during year 4; we only drew cash from G5 during year 4. LSSU had originally issued 2 student relief grants in 2022 but the checks were never cashed, so we cancelled those



Conducting direct outreach to financial aid applicants about the opportunity to receive a financial aid adjustment due to the recent unemployment of a family member or independent student, or other circumstances, described in section 479A of the Higher Education Act of 1965.

Explanatory Notes

LSSU did not have any HEERF expenditures during year 4; we only drew cash from G5 during year 4. LSSU had originally issued 2 student relief grants in 2022 but the checks were never cashed, so we cancelled those



Replacing lost revenue from all sources.

Please see the Department's HEERF Lost Revenue FAQs (March 19, 2021) for more information regarding what may be appropriately included in an estimate of lost revenue.

Amount in (a)(1) institutional do... \$0.00

Amount in (a)(2) dollars, if applic...

Amount in (a)(3) dollars, if applic...

\$0.00

\$0.00

Explanatory Notes

LSSU did not have any HEERF expenditures during year 4; we only drew cash from G5 during year 4. LSSU had originally issued 2 student relief grants in 2022 but the checks were never cashed, so we cancelled those



Other Uses of (a)(1) Institutional Portion funds.

Amount in (a)(1) institutional do... \$0.00

Explanatory Notes

LSSU did not have any HEERF expenditures during year 4; we only drew cash from G5 during year 4. LSSU had originally issued 2 student relief grants in 2022 but the checks were never cashed, so we cancelled those



Other uses of (a)(2) or (a)(3) funds, if applicable.

Amount in (a)(2) dollars, if applic... \$0.00

Amount in (a)(3) dollars, if applic... \$0.00

Explanatory Notes

LSSU did not have any HEERF expenditures during year 4; we only drew cash from G5 during year 4. LSSU had originally issued 2 student relief grants in 2022 but the checks were never cashed, so we cancelled those



Annual Institutional Expenditures for each Program

Amount in (a)(1) institutional do...

Amount in (a)(2) dollars, if applic... \$0.00

Amount in (a)(3) dollars, if applic... \$0.00

\$0.00

Total of Institutional Annual Expenditures

Amount in all institutional dollars \$0.00

b) Estimate how much of the lost revenue reported above came from revenue lost from each of the following sources:

These categories are the categories described in Question 3 of the HEERF Lost Revenue FAQs (March 19, 2021, available at https://www2.ed.gov/about/offices/list/ope/heerflostrevenuefaqs.pdf).

Academic Resources

Estimated Amount \$ 0.00

Unpaid student accounts receivable or other student account debts (including

tuition, fees, and institutional charges)

Estimated Amount \$ 0.00

Room and board

Estimated Amount \$ 0.00

Enrollment declines, including reduced

tuition, fees, and institutional charges

Estimated Amount \$ 0.00

Supported research

Estimated Amount \$ 0.00

Summer terms and camps

Estimated Amount \$ 0.00

Auxiliary services sources

Estimated Amount \$ 0.00

Cancelled ancillary events

Estimated Amount \$ 0.00

Disruption of food service

Estimated Amount \$ 0.00

Dormitory services

Estimated Amount \$0.00

Childcare services

Estimated Amount \$0.00

Use of facilities or venues, including external events such as weddings, receptions, or

conferences (other than facilities associated with sectarian instruction or religious worship)

Estimated Amount \$0.00

Bookstore revenue

Estimated Amount \$0.00

Parking revenue

Estimated Amount \$0.00

Lease revenue

Estimated Amount \$0.00

Royalties

Estimated Amount \$0.00

Other operating revenue

Estimated Amount \$0.00

Total (a)(1) lost revenue funds

Total (a)(2) lost revenue funds

Total (a)(3) lost revenue funds

TOTAL LOST REVENUE HEERF

\$0.00 \$0.00 \$0.00 \$0.00

> Estimated amounts need to sum to amounts reported in 9a

Briefly describe the "other operating revenue" reported above:

Brief description

LSSU did not have any lost revenues during year 4; we only drew cash from G5 during year 4. LSSU had originally issued 2 student relief grants in 2022 but the checks were never cashed, so we cancelled those checks and reissued the funds to 3 new students



a degree/certificate seeking student within the reporting period and their enrollment status at the end reporting period. The three statuses (completed, withdrawn, and still enrolled) need to add up to the total number of students enrolled.

Enrollment status for all degree/certificate-seeking students for the current reporting period

a) Complete the following table for the applicable reporting period

, complete the remaining table for the approache repertung period				
	Number of degree/certificate seeking students	Number of degree/certificate seeking students who completed a program at your institution during the reporting period	Number of degree/certific seeking stude who did no complete dur the reportin period but we still enrolled your instituti (i.e., last enrollment record at the cof the reporti period is not withdraw record	
Academic level UNDERGRADUATE STUDENTS For students in both undergraduate and graduate categories, classify as a graduate student	Number 1,716	Number 279	Number 1,175	
Academic level GRADUATE STUDENTS For students in both undergraduate and graduate categories, classify as a graduate student	Number 0	Number 0	Number 0	
Pell grant status (undergraduates only) PELL GRANT	Number 588	Number 96	Number 384	

Designate the student as a Pell grant recipient if the student was a Pell grant recipient at any time within the applicable reporting period			
Pell grant status (undergraduates only) NON-PELL GRANT RECIPIENTS Designate the student as a Pell grant recipient if the student was a Pell grant recipient at any time within the applicable reporting period	Number	Number	Number
	1,128	183	791
Enrollment intensity PART-TIME For students who had multiple enrollment intensities, classify as full-time	Number	Number	Number
	254	65	147
Enrollment intensity FULL-TIME For students who had multiple enrollment intensities, classify as full-time	Number	Number	Number
	1,462	214	1,028

Enrollment - Race

10) Provide the unduplicated count of students who were enrolled at least once as a degree/certificate seeking student within the reporting period and their enrollment status at the end reporting period. The three statuses (completed, withdrawn, and still enrolled) need to add up to the total number of students enrolled.

Enrollment status for all degree/certificate-seeking students for the current reporting period

Complete the following table for the applicable reporting period

	Number of degree/certificate seeking students	Number of degree/certificate seeking students who completed a program at your institution during the reporting period	Number of degree/certific seeking studer who did not complete duri the reporting period but we still enrolled a your institution (i.e., last enrollment record at the e of the reporting period is not withdraw reco
Race/ethnicity (IPEDS categories) AMERICAN INDIAN OR ALASKA NATIVE	Number	Number	Number
	117	16	71
Race/ethnicity (IPEDS categories) ASIAN	Number	Number	Number
	15	3	9
Race/ethnicity (IPEDS categories) BLACK OR AFRICAN AMERICAN	Number	Number	Number
	24	4	17
Race/ethnicity (IPEDS categories) HISPANIC/LATINO	Number	Number	Number
	11	3	7
Race/ethnicity (IPEDS categories) NATIVE HAWAIIAN OR OTHER PACIFIC ISLANDER	Number	Number	Number
	2	O	2

categories) WHITE	1,267	221	868
Race/ethnicity (IPEDS categories) TWO OR MORE RACES	Number	Number	Number
	59	6	43
Race/ethnicity (IPEDS categories) RACE/ETHNICITY UNKNOWN	Number	Number	Number
	105	9	73
Race/ethnicity (IPEDS categories) NONRESIDENT ALIEN	Number	Number	Number
	116	17	85

Enrollment - Gender/Age

10) Provide the unduplicated count of students who were enrolled at least once as a degree/certificate seeking student within the reporting period and their enrollment status at the end reporting period. The three statuses (completed, withdrawn, and still enrolled) need to add up to the total number of students enrolled.

Enrollment status for all degree/certificate-seeking students
for the current reporting period

a) Complete the following table for the applicable reporting period

	Number of degree/certificate seeking students	Number of degree/certificate seeking students who completed a program at your institution during the reporting period	Number of degree/certifica seeking studen who did not complete durin the reporting period but wer still enrolled a your institutio (i.e., last enrollment record at the er of the reportin period is not a withdraw record
Gender (IPEDS categories) WOMEN	Number	Number	Number
	943	166	638
Gender (IPEDS categories) MEN	Number	Number	Number
	773	113	537
Age (IPEDS categories) AGES 25 AND OLDER	Number	Number	Number
	323	81	187
Age (IPEDS categories) AGES 24 AND YOUNGER	Number	Number	Number
	1,393	198	988
Age (IPEDS categories) AGE NOT AVAILABLE IN ADMINISTRATIVE RECORDS (E.G., IPEDS, FAFSA, ETC.)	Number	Number	Number
	O	O	O

Provide the number of full-time equivalent (FTE) positions as of the listed reporting dates by IPEDS categories. (The number of FTE positions includes all staff regardless of whether the position is funded by Federal, State, local, or other funds—including instructional and non-instructional staff and contractors—and equals the sum of the number of full-time positions plus the full-time equivalent of the number of part-time positions).

Instructional Staff

An occupational category that is comprised of staff who are either: 1) Primarily Instruction or 2) Instruction combined with research and/or public service. The intent of the Instructional Staff category is to include all individuals whose primary occupation includes instruction at the institution.

Full-time equivalent (FTE) positions as of November 1, 2023

104

Non-Instructional Staff

Full-time equivalent (FTE) positions as of November 1, 2023

200

Accreditor Approval

- Did your institution receive approval from your primary accreditor to offer distance education after the start of the national emergency?
- a) Did your institution receive temporary approval from your primary accreditor to offer distance education?



b) Did your institution receive permanent approval from your primary accreditor to offer distance education?



 Provide the name of your institution's primary accreditor that provided temporary and/or permanent approval d) Are you accredited by an agency that does not have distance education within its scope of recognition and therefore relied on COVID-19 flexibilities to offer distance education?

Site Resources

- About the Data
- Grantee Help
- ♣ Data Download
- API Documentation
- Glossary
- **ESF** Contacts
- About the Data
- **3** Grantee Help
- ▲ Data Download

- API Documentation
- Glossary
- **ESF** Contacts



www.covid-relief-data.ed.gov
An official website of the Department of Education

Website Policies

Looking for U.S. government information and services? **Visit USA.gov** Looking for U.S. government information and services? **Visit USA.gov**

Contact Us 1-800-USA-LEARN

U.S. Department of Education

