

# 2023-2024

PORTFOLIO PERFORMANCE REPORT

## **PHILOSOPHY:**

We believe in authorizing through the lens of an educator realizing that students are more than academic performance or financial incentives. True authorizing takes into account the whole child, whole academy, and whole community while recognizing the importance of increased performance sustainability.

### **VISION:**

We envision an educational system in Michigan that provides families with diverse educational opportunities that allow each child to flourish and find their place in the global community.

#### **MISSION:**

To ensure quality oversight and support to our authorized charter academies resulting in students who are prepared for the next phase of life whether it be attending college, joining the military, or entering the workforce.

"OUR AIM IS TO NOT BE THE BIGGEST AUTHORIZER IN MICHIGAN BUT RATHER BE AN AUTHORIZER THAT PROVIDES QUALITY OVERSIGHT AND SUPPORT TO OUR ACADEMIES THAT RESULT IN POSITIVE STUDENT OUTCOMES."

-Chris Oshelski, Executive Director

#### **BOARD OF TRUSTEES**

Richard Barch Patricia Caruso, 2nd Vice Chair Dr. Kevin Cooper Sheri Davie Jon DeRoo Whitney Gravelle Timothy L. Lukenda, Chair Cynthia Williams, 1st Vice Chair

#### LSSU PRESIDENT

Dr. David Travis

#### **INTERIM PROVOST**

Dr. Kimberly Muller

#### DIRECTOR OF CHARTER SCHOOLS

Chris Oshelski



## **MESSAGE FROM THE DIRECTOR**

Dear LSSU Charter Schools Community,

I am honored to share with you the **Annual Portfolio Report** for Lake Superior State University Charter Schools. This report reflects our collective dedication to providing high-quality education and fostering opportunities for Michigan students and families.

Our journey began in 1998 with two academies and today, our portfolio has grown to include 19 public school academy districts operating 26 sites statewide. Together, we are making a significant impact, advancing the mission of educational choice and innovation.

As a charter school authorizer, our mission is rooted in fostering high-quality educational opportunities for all students. We recognize that this work requires continuous evolution and strengthening to meet the changing needs of our communities, students, and schools.

To that end, we remain committed to:

- **Enhancing Accountability:** Refining our evaluation processes to ensure schools deliver measurable, positive outcomes for students.
- **Promoting Equity:** Supporting initiatives that advance access and success for all learners, particularly those who have been historically underserved.
- **Building Collaborative Partnerships:** Engaging with schools, families, and community stakeholders to create supportive environments for student success.
- Adopting Best Practices: Staying at the forefront of innovative authorizing practices to uphold excellence across the charter sector.

Together, we will continue to foster a culture of high expectations, adaptability, and shared responsibility to ensure that every charter school we oversee provides a transformative education.

We deeply appreciate the hard work, dedication, and passion you bring to the students, families, and communities served by LSSU charter schools. Your unwavering efforts are vital, and we commend your commitment to your students' academic success.

This Portfolio Report offers a comprehensive summary of the academic, financial, governance, and compliance data for all LSSU-authorized academies. Please do not hesitate to contact us should you ever need assistance.

Warm regards, Chris Oshelski Executive Director Lake Superior State University Charter School

## TIMELINE

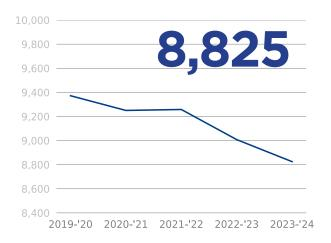
199 <mark>8</mark>	AUTHORIZED Concord Montessori Academy Ridge Park Scholars
1999	AUTHORIZED Advanced Technology Academy Detroit Service Learning, Grand Traverse Academy
2000	AUTHORIZED Concord Academy Boyne Concord Academy Petoskey
2011	AUTHORIZED American International Academy Bay City Academy, Regent Park Scholars
2012	AUTHORIZED Charlton Heston Academy, Innocademy, Grand Rapids Ellington Macomb Montessori, Tipton Academy, Widening Advancements for Youth - Detroit Work Skills Corportion, North Central Academy , (2nd site of Bay City Academy)
2013	AUTHORIZED DeTour Arts & Technology Academy, ICademy Momentum Academy, Sarah J. Webber Academy Widening Advancements for Youth - Flint
2014	AUTHORIZED Innocademy Allegan Academy
2016	REAUTHORIZATION Regent Park Scholars
2017	REAUTHORIZATION Advanced Technology Academy, Charlton Heston Academy Concord Academy Boyne, Widening Advancements for Youth - Detroit Work Skills Corportion Non-Renewal, Grand Rapids Ellington Academy
2018	REAUTHORIZATION American International Academy, Bay City Academy, DeTour Arts & Technology Academy, ICademy, Macomb Montessori Academy, Momentum Academy, Sarah J. Webber Academy, Tipton Academy, Widening Advancements for Youth - Flint
2019	REAUTHORIZATION Innocademy Allegan Academy
2021	REAUTHORIZATION Concord Academy Petoskey, Detroit Service Learning, Grand Traverse Academy Regent Park Scholars, Ridge Park Scholars
2022	REAUTHORIZATION Concord Academy Boyne, Innocademy, Advanced Technology Academy Charlton Heston Academy, Widening Advancements for Youth-Detroit Work Skills Corporation
2023	CLOSURE Oakland Academy of Media & Technology Work Skills Corporation
2024	REAUTHORIZATION Innocademy Allegan

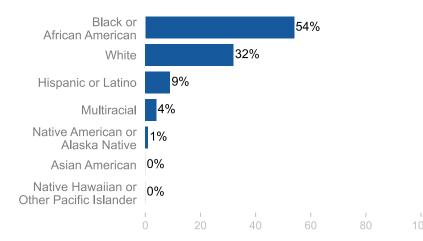
## **OUR PORTFOLIO**



## **OUR STUDENTS**

#### 2023-24 TOTAL ENROLLMENT:





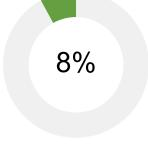


"LAKE SUPERIOR STATE UNIVERSITY IS A PROUD PARTNER OF MICHIGAN'S CHARTER SCHOOLS, SERVING AS THE OVERSIGHT BODY FOR NINETEEN PUBLIC SCHOOL ACADEMY DISTRICTS. THROUGH THIS SUPPORT, WE ENSURE THAT HIGH QUALITY SCHOOLS WITH ACADEMIC RIGOR ARE AVAILABLE TO MICHIGAN CITIZENS IN THOSE AREAS. OUR PARTNERSHIP ALSO PROVIDES OPPORTUNITIES FOR STUDENTS TO BETTER PREPARE FOR COLLEGE SHOULD THEY CHOOSE TO CONTINUE THEIR EDUCATION."

-Dr. David Travis, LSSU President



75% QUALIFY FREE OR REDUCED LUNCH



SPECIAL EDUCATION


LIMITED ENGLISH PROFICIENCY

11%

# **STUDENT OPPORTUNITIES**

#### CHARTER SCHOOL GUARANTEE

LSSU offers the Charter School Guarantee that allows Michigan high school seniors graduating from an academy authorized by LSSU guaranteed admission to the university. Upon enrollment, the student will automatically receive a \$2,000 scholarship renewable for up to four years, per remaining in good academic standing.



#### EARLY COLLEGE

The Eastern Upper Peninsula Early College Program is a partnership between LSSU and local school districts of the Eastern Upper Peninsula Intermediate School District. The five-year high school program allows a student to earn a high school diploma and college credits leading up to an Associate's degree from LSSU or a Michigan Early/ Middle College Association Technical Certificate.





#### **DUAL ENROLLMENT**

LSSU offers dual and concurrent enrollment opportunities for high school students to earn university credits while still in high school. Students are able to get a jump-start on earning their college degree.



#### S.T.E.A.M. CAMP

LSSU CSO coordinates a variety of science, technology, engineering, arts, and music camp opportunities. These camps are dedicated to providing unique and potentially life changing experiences for LSSU charter school students.

#### **SUMMER CAMPS**

The Charter Schools Office coordinates with the LSSU Admissions Department to offer a variety of camp experiences for charter school students resulting in well-rounded students.

# PERFORMANCE

MEDIAN NWEA STUDENT CONDITIONAL GROWTH PERCENTILE



MET NWEA GROWTH (ALL STUDENTS)



MET NWEA ACHIEVEMENT TARGET (COHORT STUDENTS)

33%

**MEDIAN PSAT 8, 9, 10** 

(COHORT STUDENTS)

ADVANCED/PROFICIENT ON M-STEP (ELA & MATHEMATICS) MEDIAN SAT (COHORT STUDENTS)

17% 8



8th (760) 9th (790) 10th (820)

GRADUATION RATE

67%

## **COHORT VS NON-COHORT**

## **Cohort Students:**

Students who have been continuously enrolled for 3 or more years

## **Non-Cohort Students:**

Students who have been enrolled for less than 3 years

## NWEA: Cohort vs. Non-Cohort Students

#### % Meeting Reading Targets 40% -40% 32 32 20% -25 2021-22 2022-23 2023-24 2021-22 2022-23 2023-24 Percent of non-cohort students Percent of cohort students meeting both mathematics 33% meeting both mathematics 26% and reading targets: and reading targets:

Cohort students will achieve a greater median scale score than non-cohort students.



#### **NWEA Mathematics**

#### **NWEA Reading**

ade	Cohort	Non-Cohort
2	179	176
3	189	186
4	196	192
5	204	200
6	210	208.5
7	215	211
8	218	213

## % Meeting Mathematics Targets

## **COLLEGE READINESS**

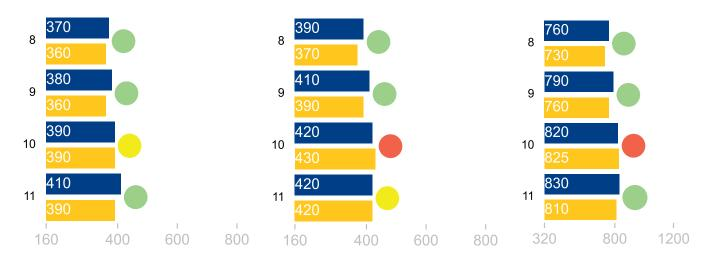


## **Cohort vs. Non-Cohort Students**

## MATHEMATICS



## TOTAL

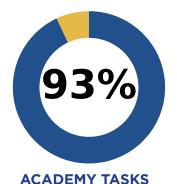


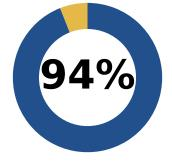
"WE BELIEVE IN MULTIPLE PATHWAYS FOR STUDENTS. UPON GRADUATION FROM ONE OUR PUBLIC SCHOOL ACADEMIES, SOME STUDENTS WILL DIRECTLY ENTER THE WORKFORCE, WHILE OTHERS WILL CHOOSE TO FURTHER THEIR EDUCATION, OR JOIN THE MILITARY. ALL OF THESE ARE VIABLE OPTIONS. WE WANT EVERY CHILD TO FIND THEIR PLACE IN THE WORLD AND NOT JUST SUSTAIN THEMSELVES BUT THRIVE."

-Julie Buchholtz, Academic Assessment Specialist

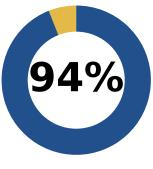


## COMPLIANCE





**OVERALL COMPLIANCE** 



**BOARD TASKS** 

AVERAGE REVENUES

\$14,790

PER PUPIL

**FINANCE** 

AVERAGE EXPENDITURES PER PUPIL

4,589

AVERAGE FUND BALANCE

22%

FOUNDATION PER PUPIL

\$9,608

"THE LSSU CHARTER SCHOOLS TEAM DILIGENTLY WORKS BESIDE THEIR ACADEMIES TO PROVIDE STUDENTS WITH NOT ONLY A QUALITY EDUCATION BUT ONE THAT FOCUSES ON CREATING WELL-ROUNDED INDIVIDUALS. STUDENTS ATTENDING LSSU ACADEMIES ARE EXPOSED TO MULTIPLE OPPORTUNITIES FOR ENRICHMENT THROUGH PROGRAMMING PROVIDED BY THE LSSU ARTS CENTER, THE CENTER FOR FRESHWATER RESEARCH AND EDUCATION, AS WELL AS SUMMER CAMPS. PARTICIPATION IN SUCH PROGRAMS CAN BE LIFE CHANGING, OFTEN BEING THE FIRST TIME STUDENTS HAVE CROSSED THE MACKINAC BRIDGE INTO THE UPPER PENINSULA. THESE EXPERIENCES RESULT IN A BROADENING OF STUDENT PERSPECTIVES WHICH IS VITAL DURING THE DEVELOPMENTAL YEARS."

-Dr. Kimberly Muller, LSSU Provost

# DASH BOARD



DVANCED TECHNOL	OGY ACADEMY	WEBSITE:	GRADES	S: YEAR OPENED:	ENROLLMENT:
4801 Oakman Blvd. Dearbor	rn, MI 48126	www.atafordpas.org	K-12	2000	1215
M-STEP Proficiency <b>6%</b>	NWEA SCGP 47	NWEA Achievement <b>21%</b>	Median SAT <b>830</b>	Health Factor <b>82</b>	Health Outcome <b>83</b>
State Aid Membership <b>1217</b>	Fund Balance % <b>22%</b>	Board Meetings <b>7</b>	Board Attendance <b>83%</b>	Epicenter Academy 99%	Epicenter Board <b>99%</b>
MERICAN INTERNAT	<b>FIONAL ACADEMY</b>	WEBSITE:	GRADES	S: YEAR OPENED:	ENROLLMENT:
300 S. Henry Ruff Rd. West	land, MI 48186	www.americanintlacad	demy.com K-12	2011	595
M-STEP Proficiency <b>&lt;5%</b>	NWEA SCGP <b>43</b>	NWEA Achievement <b>8%</b>	Median SAT <b>720</b>	Health Factor <b>82</b>	Health Outcome <b>83</b>
State Aid Membership <b>598</b>	Fund Balance % <b>14%</b>	Board Meetings <b>9</b>	Board Attendance <b>87%</b>	Epicenter Academy <b>86%</b>	Epicenter Board <b>67%</b>
AY CITY ACADEMY		WEBSITE:	GRADE	S: YEAR OPENED:	ENROLLMENT:
301 N. Farragut St. Bay City	, MI 48708	www.baycityacademy.		2011	538
M-STEP Proficiency <b>26%</b>	NWEA SCGP 54	NWEA Achievement <b>42%</b>	Median SAT 830	Health Factor <b>42</b>	Health Outcome
State Aid Membership <b>550</b>	Fund Balance % <b>34%</b>	Board Meetings <b>10</b>	Board Attendance <b>90%</b>	Epicenter Academy 100%	Epicenter Board 100%
ORTH CENTRAL AC	ADEMY	WEBSITE:	GRADE	S: YEAR OPENED:	ENROLLMENT:
5055 Corey Road Mancelon	a, MI 49659	www.northcentralacad	lemy.net K-12	2012	n/a
M-STEP Proficiency <b>14%</b>	NWEA SCGP <b>48</b>	NWEA Achievement <b>37%</b>	Median SAT <b>&lt;10 students</b>	Health Factor <b>22</b>	Health Outcome <b>8</b>
State Aid Membership <b>n/a</b>	Fund Balance % <b>n/a</b>	Board Meetings <b>n/a</b>	Board Attendance <b>n/a</b>	Epicenter Academy <b>n/a</b>	Epicenter Board <b>n/a</b>
HARLTON HESTON	ACADEMY	WEBSITE:	GRADES		ENROLLMENT:
1350 N St. Helen Rd. St. Hel	len, MI 48656	www.charltonhestonad	cademy.com K-12	2012	756
M-STEP Proficiency <b>15%</b>	NWEA SCGP <b>37</b>	NWEA Achievement <b>31%</b>	Median SAT <b>820</b>	Health Factor <b>76</b>	Health Outcome <b>74</b>
State Aid Membership	Fund Balance %	Board Meetings	Board Attendance	Epicenter Academy	Epicenter Board

ONCORD ACADEMY	- BOYNE	WEBSITE:	GRADE	S: YEAR OPENED:	ENROLLMENT:
401 East Dietz Rd. Boyne Cit	y, MI 49712	www.concordboyne.cor	n K-12	2000	99
M-STEP Proficiency <b>13%</b>	NWEA SCGP <b>46</b>	NWEA Achievement <b>30%</b>	Median SAT <b>&lt;10 students</b>	Health Factor <b>11</b>	Health Outcome <b>16</b>
State Aid Membership <b>158</b>	Fund Balance % <b>0%</b>	Board Meetings <b>12</b>	Board Attendance 90%	Epicenter Academy <b>84%</b>	Epicenter Board <b>86%</b>
ONCORD ACADEMY	- PETOSKEY	WEBSITE:	GRADE	S: YEAR OPENED:	ENROLLMENT:
2468 Atkins Rd. Petoskey, N	11 49770	www.concordpetoskey.	com K-12	2000	141
M-STEP Proficiency <b>54%</b>	NWEA SCGP <b>55</b>	NWEA Achievement <b>61%</b>	Median SAT <b>&lt;10 students</b>	Health Factor <b>13</b>	Health Outcome 9
State Aid Membership <b>144</b>	Fund Balance % 57%	Board Meetings <b>9</b>	Board Attendance <b>89%</b>	Epicenter Academy 100%	Epicenter Board 100%
ETOUR ARTS AND TI	ECHNOLOGY ACAI	DEMY website:	GRADE	S: YEAR OPENED:	ENROLLMENT:
202 Division St. DeTour, MI	49725	https://detourata	a.eupschools.org K-12	2013	123
M-STEP Proficiency <b>62%</b>	NWEA SCGP <b>82</b>	NWEA Achievement <b>83%</b>	Median SAT <b>n/a</b>	Health Factor <b>60</b>	Health Outcome <b>23</b>
State Aid Membership <b>80</b>	Fund Balance % <b>10%</b>	Board Meetings <b>9</b>	Board Attendance <b>76%</b>	Epicenter Academy <b>94%</b>	Epicenter Board <b>90%</b>
ETROIT SERVICE LEA	ARNING ACADEM	WEBSITE:	GRADE	S: YEAR OPENED:	ENROLLMENT:
21605 W Seven Mile Rd. Det	troit, MI 48219	www.detroitsla.org	K-8	1999	1495
M-STEP Proficiency <b>&lt;5%</b>	NWEA SCGP <b>32</b>	NWEA Achievement <b>12%</b>	Median SAT <b>n/a</b>	Health Factor <b>82</b>	Health Outcome <b>83</b>
State Aid Membership <b>1460</b>	Fund Balance % <b>25%</b>	Board Meetings <b>12</b>	Board Attendance <b>80%</b>	Epicenter Academy <b>86%</b>	Epicenter Board <b>87%</b>
AK PARK SERVICE L	EARNING ACADE	MY website:	GRADE	S: YEAR OPENED:	ENROLLMENT:
21700 Meadow Street Oak P	Park, MI 48237	www.oakparksla.org	К-6	2019	n/a
M-STEP Proficiency < <b>5%</b>	NWEA SCGP <b>38</b>	NWEA Achievement <b>13%</b>	Median SAT <b>n/a</b>	Health Factor <b>2</b>	Health Outcome <b>5</b>

REDFORD SERVICE LI	EARNING ACADEMY	WEBSITE:	GRADES:	YEAR OPENED:	ENROLLMENT:
25940 Grand River Avenue	Redford, MI 48239	www.redfordsla.org	К-8	2014	n/a
M-STEP Proficiency < <b>5%</b>	NWEA SCGP <b>42</b>	NWEA Achievement <b>17%</b>	Median SAT <b>n/a</b>	Health Factor <b>82</b>	Health Outcome <b>83</b>
State Aid Membership <b>n/a</b>	Fund Balance % <b>n/a</b>	Board Meetings <b>n/a</b>	Board Attendance <b>n/a</b>	Epicenter Academy <b>n/a</b>	Epicenter Board <b>n/a</b>
RAND TRAVERSE A	CADEMY	WEBSITE:	GRADES:	YEAR OPENED:	ENROLLMENT:
1245 E Hammond Rd. Traver	rse City, MI 49686	www.mygta.us	K-12	1999	799
M-STEP Proficiency <b>50%</b>	NWEA SCGP <b>57</b>	NWEA Achievement <b>67%</b>	Median SAT <b>1025</b>	Health Factor <b>4</b>	Health Outcome <b>10</b>
State Aid Membership <b>798</b>	Fund Balance % <b>22%</b>	Board Meetings <b>10</b>	Board Attendance 90%	Epicenter Academy <b>97%</b>	Epicenter Board <b>99%</b>
CADEMY GLOBAL		WEBSITE:	GRADES:	YEAR OPENED:	ENROLLMENT:
8485 Homestead Zeeland, M	11 49464	www.icademyglobal.org	g K-12	2014	228
M-STEP Proficiency <b>30%</b>	NWEA SCGP 52	NWEA Achievement <b>29%</b>	Median SAT <b>&lt;10 students</b>	Health Factor <b>5</b>	Health Outcome <b>1</b>
State Aid Membership <b>227</b>	Fund Balance % <b>69%</b>	Board Meetings <b>11</b>	Board Attendance <b>87%</b>	Epicenter Academy <b>93%</b>	Epicenter Board <b>97%</b>
NNOCADEMY		WEBSITE:	GRADES:	YEAR OPENED:	ENROLLMENT:
8485 Homestead Zeeland, M	11 49464	www.innocademy.com	K-8	2012	270
M-STEP Proficiency <b>46%</b>	NWEA SCGP <b>38</b>	NWEA Achievement <b>45%</b>	Median SAT <b>n/a</b>	Health Factor <b>5</b>	Health Outcome <b>1</b>
State Aid Membership <b>267</b>	Fund Balance % <b>33%</b>	Board Meetings <b>10</b>	Board Attendance 97%	Epicenter Academy <b>95%</b>	Epicenter Board 100%
NNOCADEMY ALLEG	AN CAMPUS	WEBSITE:	GRADES:	YEAR OPENED:	ENROLLMENT:
2611 56th St. Fennville, MI	49408	https://allegan.innocad	emy.com K-8	2013	95
M-STEP Proficiency <b>38%</b>	NWEA SCGP <b>36</b>	NWEA Achievement <b>45%</b>	Median SAT <b>n/a</b>	Health Factor <b>19</b>	Health Outcome <b>18</b>

MACOMB MONTESSO	RI ACADEMY	WEBSITE:	GRADES	: YEAR OPENED:	ENROLLMENT:
14057 East 9 Mile Warren, M	MI 48089	www.macombmontesso	priacademy.com Pre-6	2012	238
M-STEP Proficiency <b>14%</b>	NWEA SCGP <b>38</b>	NWEA Achievement <b>20%</b>	Median SAT <b>n/a</b>	Health Factor <b>26</b>	Health Outcome <b>51</b>
State Aid Membership <b>238</b>	Fund Balance % <b>30%</b>	Board Meetings <b>10</b>	Board Attendance <b>82%</b>	Epicenter Academy <b>97%</b>	Epicenter Board 100%
NOMENTUM ACADEN	IY	WEBSITE:	GRADES	: YEAR OPENED:	ENROLLMENT:
60 S Lynn Ave. Waterford, M	11 48328	www.momentumacader	my.org K-6	2013	216
M-STEP Proficiency <b>7%</b>	NWEA SCGP 56	NWEA Achievement <b>23%</b>	Median SAT <b>n/a</b>	Health Factor <b>2</b>	Health Outcome <b>5</b>
State Aid Membership <b>212</b>	Fund Balance % <b>10%</b>	Board Meetings <b>7</b>	Board Attendance 100%	Epicenter Academy <b>83%</b>	Epicenter Board <b>87%</b>
REGENT PARK SCHO	LARS CHARTER AC	ADEMY WEBSITE:	GRADES	: YEAR OPENED:	ENROLLMENT:
15865 E Seven Mile Rd. Det	roit, MI 48025	www.nhascho	ools.com K-8	2011	698
M-STEP Proficiency <b>13%</b>	NWEA SCGP 50	NWEA Achievement <b>34%</b>	Median SAT <b>n/a</b>	Health Factor <b>82</b>	Health Outcome <b>83</b>
State Aid Membership <b>689</b>	Fund Balance % 0.33%	Board Meetings <b>10</b>	Board Attendance <b>84%</b>	Epicenter Academy 99%	Epicenter Board 100%
RIDGE PARK CHARTI	ER ACADEMY	WEBSITE:	GRADES	: YEAR OPENED:	ENROLLMENT:
4120 Camelot Ridge Dr. SE	Kentwood, MI 49546	www.nhaschools.com	K-8	1998	507
M-STEP Proficiency <b>40%</b>	NWEA SCGP 54	NWEA Achievement 55%	Median SAT <b>n/a</b>	Health Factor <b>10</b>	Health Outcome <b>13</b>
State Aid Membership <b>507</b>	Fund Balance % <b>0.41%</b>	Board Meetings <b>8</b>	Board Attendance <b>80%</b>	Epicenter Academy <b>97%</b>	Epicenter Board 100%
<b>FIPTON ACADEMY</b>		WEBSITE:	GRADES	: YEAR OPENED:	ENROLLMENT:
1615 Belton Garden City, MI	48135	www.tipton-academy.or	rg K-8	2012	512
M-STEP Proficiency <b>14%</b>	NWEA SCGP <b>45</b>	NWEA Achievement <b>36%</b>	Median SAT <b>n/a</b>	Health Factor <b>82</b>	Health Outcome <b>83</b>
State Aid Membership <b>512</b>	Fund Balance % <b>44%</b>	Board Meetings <b>10</b>	Board Attendance <b>76%</b>	Epicenter Academy <b>98%</b>	Epicenter Board <b>100%</b>

NAY ACADEMY FLINT		WEBSITE:	GRADE	S: YEAR OPENED:	ENROLLMENT:
817 East Kearsley St. Flint, N	11 48503	www.wayacademyflint.r	net 7-12	2013	100
M-STEP Proficiency <b>n/a</b>	NWEA SCGP n/a	NWEA Achievement <b>n/a</b>	Median SAT <b>n/a</b>	Health Factor <b>75</b>	Health Outcome <b>81</b>
State Aid Membership <b>100</b>	Fund Balance % <b>-7%</b>	Board Meetings <b>7</b>	Board Attendance 90%	Epicenter Academy <b>89%</b>	Epicenter Board <b>93%</b>
NAY ACADEMY SOUT	HWEST	WEBSITE:	GRADE	S: YEAR OPENED:	ENROLLMENT:
8701 W. Vernor Detroit, MI	48209	www.wayacademy.net	6-12	2012	200
M-STEP Proficiency	NWEA SCGP	NWEA Achievement	Median SAT	Health Factor	Health Outcome
n/a	n/a	n/a	n/a	n/a	n/a
State Aid Membership <b>200</b>	Fund Balance % <b>21%</b>	Board Meetings <b>10</b>	Board Attendance <b>88%</b>	Epicenter Academy <b>87%</b>	Epicenter Board <b>93%</b>
NAY ACADEMY WEST		WEBSITE:	GRADE	S: YEAR OPENED:	ENROLLMENT:
19321 W. Chicago Detroit, N	11 48228	www.wayacademy.net	6-12	2012	n/a
M-STEP Proficiency <b>n/a</b>	NWEA SCGP n/a	NWEA Achievement <b>n/a</b>	Median SAT <b>n/a</b>	Health Factor <b>n/a</b>	Health Outcome <b>n/a</b>
State Aid Membership <b>n/a</b>	Fund Balance % <b>n/a</b>	Board Meetings <b>n/a</b>	Board Attendance <b>n/a</b>	Epicenter Academy <b>n/a</b>	Epicenter Board <b>n/a</b>

#### FIELD REPRESENTATIVES

GARNET GREEN FIELD REPRESENTATIVE GGREEN3@LSSU.EDU 248-961-4601

#### **JOE THIENES**

FIELD REPRESENTATIVE JTHIENES@LSSU.EDU 616-204-1308

#### LYNN METHNER

FIELD REPRESENTATIVE LMETHNER1@LSSU.EDU 906-440-6649

MELISSA WEISBERGER

MWEISBERGER@LSSU.EDU 248-563-7641

#### **ON CAMPUS**

Chris Oshelski

Executive Director of Charter Schools coshelski@lssu.edu 906-635-2121

#### Jenny Peterman

Reauthorization and Compliance Specialist jpeterman@lssu.edu 906-635-2121

Sierra Burton Student Worker sburton2@lssu.edu 906-635-2121

#### **Rebecca Clawson**

Finance and Governance Specialist rclawson@lssu.edu 906-635-2279

Julie Buchholtz Academic Assessment Specialist jhopper@lssu.edu 906-635-2118

Brooke Maciag School Support Specialist bmaciag@lssu.edu 906-635-2724

#### ENRICHMENT

Elizabeth Christiansen

Great Lakes Education and Outreach Specialist echristiansen@lssu.edu 906-635-2757

Kristin Graham Charter School Camps kgraham3@lssu.edu 906-635-2189 Hillary Jeffreys Concurrent/Dual Enrollment hjeffreys@lssu.edu 906-635-2693






## PORTFOLIO PERFORMANCE REPORT 2023-2024

JULIE BUCHHOLTZ

Academic Assessment Specialist Lake Superior State University Charter Schools Office jhopper@lssu.edu 906-635-2118

